

Gridlet Economics: Modelo e Políticas de Gestão de Recursos num Sistema para Partilha de Ciclos

Gridlet Economics: Resource Management Models and Policies for Cycle-Sharing Systems

Pedro Filipe Goldschmidt Oliveira

Dissertação para a obtenção do Grau de Mestre em

Engenharia Informática e de Computadores

Júri

Presidente: Professor Doutor José Carlos Alves Pereira Monteiro Orientador: Professor Doutor Luís Manuel Antunes Veiga Co-Orientador: Professor Doutor Paulo Jorge Pires Ferreira Vogal: Professor Doutor Pedro Miguel Adão

Novembro 2011

Resumo

O cada vez maior poder computacional e preços mais baixos dos computadores domésticos tornou-os muito populares. Os sistemas P2P de partilha de ciclos de processador permitem aos utilizadores domésticos combinarem estes computadores numa fonte de recursos que todos podem utilizar. No entanto, como o acesso aos recursos pode ser feito em simultâneo por múltiplos utilizadores ao mesmo tempo, é necessário definir quais os recursos que cada um pode utilizar.

Neste trabalho propomos um modelo económico descentralizado para a gestão dos recursos nestes sistemas. O modelo faz o mapeamento das tarefas para os recursos onde serão executados de acordo com um conjunto flexível de requisitos, tais como a velocidade de CPU ou memória disponível, e as preferências ou utilidade do utilizador.

Para utilizar os recursos do sistema, o utilizador faz uma transacção onde troca créditos pelo direito de utilizar os recursos, créditos esses que só podem ser adquiridos se o utilizador contribuir previamente para o sistema. Assim o modelo incentiva os utilizadores a contribuir, um aspecto essencial nos sistemas P2P. Além disso, o preço cobrado varia de acordo com relação entre a oferta e a procura, valorizando a contribuição em períodos de maior procura.

De modo a reduzir os riscos inerentes a qualquer transacção, o modelo utiliza um sistema de reputação que identifica e isola os utilizadores incumpridores, impedindo-os assim de prejudicar o sistema. Utilizando o sistema de reputação o modelo também é capaz de oferecer diferentes qualidades de serviço dependendo da classe do utilizador.

Palavras-chave: partilha de ciclos de processador, P2P, gestão de recursos, modelo económico.

ii

Abstract

The increasingly larger computation power and cheaper prices of the commodity computers made them very popular. The cycle-sharing peer-to-peer systems allow home users to combine these computers into a pool of computational resources that they can all use. However, since the access to the resources can be made simultaneously by many users, there is the need to define which resources each one will use.

In this work we propose a decentralized economic model for the management of resources in those systems. The model matches the jobs to the resources where they will be executed according to a flexible set of requirements, such as CPU speed or memory size, and to the user preferences or utility.

In order to use the resources of the system, the user makes a transaction where he exchanges credits for the right to use the resources, those credits can only be received by previously contributing to the system. Thus the model encourages users to contribute, which is essential in a peer-to-peer system. Also, the price charged changes according to ratio between the demand and supply, making contribution in times of greater demand more valuable.

To reduce the risks inherent to any transaction, the model uses a reputation system that identifies and isolates the misbehaving users, hence preventing them from harming the system. Using the reputation system the model is also able to provide different quality of service depending on the user class.

Keywords: cycle-sharing system, peer-to-peer, resource management, economic model.

iv

Table of contents

1	Intro	duction	1
	1.1	Motivation	1
	1.2	Objectives	2
	1.3	Organization	3
2	Relat	ted work	5
	2.1	Economic models	. 5
	2.1.1	Currency	5
	2.1.2	Price definition	7
	2.1.3	Price selection	10
	2.2	Reputation	11
	2.2.1	Reputation functions	12
	2.2.2	Reputation storage and calculation	13
	2.3	Resource discovery	13
	2.3.1	Unstructured	14
	2.3.2	Structured	15
	2.3.3	Hybrid	16
	2.3.4	Complex resource discovery	16
3	Econ	omic Model	19
	3.1	Model overview	19
	3.2	Market Square	21
	3.2.1	Specifications and evaluation	22
	3.2.2	Selection of the executor	23
	3.2.3	Occupation	25
	3.3	Credit system	25
	3.3.1	Payments	26
	3.3.2	Variable price policy	27
	3.3.3	Market analysis	29
	3.3.4	Shortage of credits	30
	3.4	Reputation system	31
	3.4.1	Misbehaving nodes	31
	3.4.2	Classes of users	33
	3.5	Node dynamics	34
	3.5.1	Entering and leaving	34
	3.5.2	Fault tolerance	35
	3.5.3	Broker selection	36
	3.6	Summary	37
4	Softw	vare Architecture and Implementation	39
	4.1	Consumer	40

	4.2	Producer	41
	4.3	Brokers	43
	4.4	Routing	46
	4.5	Gateway	47
	4.6	Specification	49
5	Simu	Ilation and Evaluation	51
	5.1	Simulation details	51
	5.2	Resource management	52
	5.2.1	Job Distribution	52
	5.2.2	Fault tolerance	53
	5.2.3	User utility	54
	5.3	Credit system	55
	5.3.1	Economic viability	55
	5.3.2	Variable price policy	56
	5.4	Reputation System	58
	5.4.1	Misbehaving nodes	58
	5.4.2	User classes	60
	5.5	Model scalability	61
6	Cond	clusion	65
R	eferenc	es	67

List of figures

Figure 1 - Steps taken during a transaction	
Figure 2 - Distributed index	21
Figure 3 - Example of the XML representation of the producer characteristics and the consu	mer utility
using the partial utility algebra	23
Figure 4 - Pseudo-code for the search in the index	24
Figure 5 – Gridlets Economics software architecture	39
Figure 6 – Diagram of the consumer module implementation	41
Figure 7 - Diagram of the producer module implementation	43
Figure 8 - Diagram of the broker module implementation	
Figure 9 - Diagram of the routing module implementation	
Figure 10 - Diagram of the gateway module implementation	
Figure 11 - Diagram of the specification module implementation	50
Figure 12 – System occupation with different weights for the occupation requirement	53
Figure 13 – Percentage of successful executions with different levels of churn rate	54
Figure 14 – Average cost and duration of a job (20 Gridlets) execution with different user	
requirements	55
Figure 15 – Average value paid and received for a Gridlet execution for each user type with	' without
fee limits	
Figure 16 – Variation of the fee with the variable price policy depending on the occupation	
Figure 17 – Number of gridlets executed on average by different types of users	
Figure 18 – Average duration of a job (20 Gridlets) for each user class	60
Figure 19 – System occupation with 1.000.000 nodes	61
Figure 20 – Percentage of successful executions with 1.000.000 nodes	62
Figure 21 – Average cost and duration of a job with 1.000.000 nodes	63

List of tables

Table 1 – Example of the credits paid by the consumer for a gridlet execution that	cost 500 credits
and which the result was stored in the keeper for 10 hours	
Table 2 – General characteristics of the simulation environment	51
Table 3 – Characteristics of the unit of cost	
Table 4 - System effectiveness with and without variable price policy	
Table 5 – Number of misbehave cases detected	
Table 6 – Average cost and duration of a Job for each user class	60

х

1 Introduction

The increasingly larger computational power and cheaper prices of commodity computers made them more and more popular. When connected through a high speed network, these computers have the potential of providing more computational capability than a supercomputer, and at a lower price. So, Grids appeared to take advantage of that potential. Institutions with tens or hundreds of computers brought them together to solve computationally intensive problems. However this type of systems only uses the computers of institutions, leaving a huge pool of computational resources unused, the home computers that nowadays are connected to the Internet.

The BOINC system, with projects like SETI@home and Folding@home [3; 33], takes advantage of those resources by using them to perform the CPU-intensive calculations necessary for scientific investigation. However, these systems traditionally follow a rigid client-server model, with a centralized server that is the only one that can create the jobs that are executed. This means that the home users cannot take advantage of the resources of the system for which they contribute to.

The P2P paradigm is based on the principle that every component of the system has the same responsibilities, acting simultaneously as a client and as a server. This means that a user that contributes to the system can also take advantage of it. There has been done considerable research on peer-to-peer systems and several successful applications were developed. However the main focus of these systems has been on file-sharing [5] and less attention has been given to the sharing of other resources, such as idle processor cycles. Some aspects from the peer-to-peer file-sharing systems, like the resource discovery, are common to the cycle-sharing peer-to-peer system and can be reused. However, other, such as the resource management, cannot be reused due to the specifics needs of the cycle-sharing systems. Therefore, in this dissertation we propose a new mechanism for the management of resources in a peer-to-peer cycle-sharing environment based on an economic model.

This work is part of a larger project called GINGER [39], an acronym for Grid In a Non-Grid EnviRonment, a peer-to-peer infrastructure intended to ease the sharing of computer resources between home users. Also, as part of this work the paper "Gridlet Economics: Resource Management Models and Policies for Cycle-Sharing Systems" was presented at the International Conference on Grid and Pervasive Computing (GPC 2011) in Oulu, Finland, and published on the Lecture Notes in Computer Science (LNCS), Volume 6646/2011, Springer, May 2011.

1.1 Motivation

We felt that there was the need to develop a new resource management mechanism for peer-to-peer cycle-sharing because the models of resource management used in file-sharing peer-to-peer systems, Grids or BOINC, the system that are more similar to a P2P cycle-sharing system, cannot be directly applied to the cycle-sharing scenario.

Bit torrent [4], the most popular peer-to-peer content distribution system (represented 35% of Internet's traffic in 2005) uses for resource management a tit-for-tat mechanism where a user exchange uploads for downloads. But this mechanism is based on the fact that a user can contribute to the system by uploading the chunks that he already possesses while downloading those that he is missing, thus exploiting the demand to increase the supply. This model is not applicable to cycle-sharing, because in this type of systems the moments of contribution and usage are usually far apart in time. Since during the usage time the users normally are also executing work in their local machine. Also file-sharing systems only deal with binary requirements, either has the file or not. In cycle-sharing environments, there is the need to deal with multiple and varied requirements, such as CPU speed, number of cores or OS installed.

The model of resource management used in BOINC also cannot be employed, because in that type of systems there is no concurrency in the access to the resources, since the only one that can use them is the central server. This is a major flaw, since one of the great benefits of the peer-to-peer systems is that all users can use the resources of the system.

The resource management model that is more similar to resource management in a peer-to-peer cycle-sharing system, is the one used in the Grids. However, in those systems it is assumed that all computers are trustworthy, that the components are relatively static and that there is no need to encourage contributions. Assumptions that cannot be made in a peer-to-peer system and therefore prevent the usage of the models used in Grids to manage the resources of peer-to-peer system. There are some systems [37] that use a peer-to-peer approach to the resource discovery in Grids, which is makes them more suitable for cycle-sharing. However, despite being able to deal with complex resource discovery, these systems have a very simplified resource management model and that does not take into consideration the laws of supply and demand.

1.2 Objectives

The objective of this work is to create an economic model capable of dealing with the specifics needs of the resource management in a peer-to-peer cycle-sharing system. Therefore our work we will focus on creating a mechanism that is able to automatically map the jobs received to pools of heterogeneous resources while taking into account multiple requirements (such as CPU speed, network bandwidth, etc.).

In our model the jobs are received in form of gridlets, small independent work units, and the selection of where they will be executed takes into consideration the preferences specified by the users that submitted them. The preferences can specify the priorities given to the characteristics of the resource, e.g. CPU speed is more important than the memory size, or requirements that must be complied with, e.g. has to have a Java VM installed. Because this is a cycle-sharing system, the representation of preferences must be flexible enough to deal with very distinct characteristics.

Another objective of the model is to regulate the consumption of the resources of the system and encourage the contribution with the use of a virtual currency. The currency is exchanged for the possibility to use the resources of the system, which will belong to another user. This mechanism will have the ability to differentiate between the different types of contribution, e.g. contributions of more powerful resources or in times of greater demand are more valuable than contribution of less powerful resources or in times of lesser demand. Thus, encouraging the contribution of better resources and in times of greater demand, which is when they are more needed. Consequently, it will also be able to differentiate different types of consumption.

The last objective of our work is to provide the model with the methods to deal with two types of risks inherent to economic transactions that can also appear in a peer-to-peer cycle-sharing system. The first one is overpricing, that happens when someone asks for more money then what he should receive by claiming that he did more work than what was actually done, this can also appear in cycle-sharing systems because it is hard to know exactly how much processing time a task is going to take to be executed beforehand. The other problem is fraud, which happens when a user instead of executing a job and returning the result, it does not execute the job and simply sends an answer that simulates the result in order to get paid. The model should be able to identify the nodes that commit these actions and isolate them, in order to prevent them from harming the system.

1.3 Organization

The rest of this document is organized in the following chapters:

Chapter 2 (Related Work) - In this chapter we present the three main aspects that influenced our model: the economic models that exist in the real world and their main characteristics; the reputation and how it is already used in other systems in the internet; and the peer-to-peer resource discovery systems presented by other works.

Chapter 3 (Economic Model) – here we present the model proposed in this work. The model description is divided into 4 parts: the model overview, which describes the main aspects and functionality of the model; the credit system, which presents the mechanism used to regulate the use of the resources of the system; the reputation system, where are described the methods used to resist misbehaving users and provide different types of service; and the node dynamics, which explains the fault tolerance mechanism and how the nodes can enter and leave the system.

Chapter 4 (Software Architecture and Implementation) – this chapter describes the module architecture of the Gridlets Economics prototype software implementation. It describes the modules and sub-modules into which the model is divided and the functionality that each one implements.

Chapter 5 (Simulation and Evaluation) – In this chapter we tested and analyzed the ability of the proposed model to manage the resources of a peer-to-peer cycle-sharing system. We also evaluate

the behaviour of the credit system and how it provides incentives to contribution. The last aspects presented are the tests made to the effectiveness of the reputation system and the model scalability.

2 Related work

2.1 Economic models

When there is demand and supply of resources there has to be some management of who uses what and when. Economic models are a good way of doing that since in its basis they are supposed to do that in real life scenarios. Also, they have already been used for many centuries and proved to be a successful and sustainable way of regulating the exchange of resources, goods and services.

The use of an economic model provides a scalable option for the management of resources, especially when they are not all in the possession of the same entity, because each user regulates the use of its own resources. This means that there is no need for a central coordination, which would create a bottleneck, and speeds up the decision process, because the problem is distributed across all resource owners. Also, it offers incentives for resource owners to contribute their resources for others to use, since they profit from it, contributing to the growth of the system. Moreover, it provides a simple method for defining the priority order of the jobs, by establishing that the ones for which the users are willing to pay more have the highest priority. Likewise, it encourages the users that have jobs with a lower priority to back off and let the more time critical ones be executed first, since that means they will pay less.

Other advantage of the use of an economic model is flexibility since it allows a uniform treatment of all kinds of resources, from CPU time to application version. Also, both resource owners and consumers want to maximize their profit, i.e. the owners wish to earn more money and the users wish to solve their problems with the minimum cost possible. Economic models have the flexibility to allow the users to express their own requirements and objectives, enabling the development of scheduling policies that are focuses on the users instead of the system, placing the power on the user's hands.

Therefore it is considered that an economic model is suitable for the management of resources in a decentralized environment where resources can vary and are owned by different entities. There already exist some systems that implement economic models for resource management [8; 9; 18]. However, none addresses the particular aspects of resource management in a peer-to-peer cycle-sharing system. Next, we will present three fundamental aspects of economic models: currency, price definition and price selection.

2.1.1 Currency

When using an economic model there has to be of some type of currency which is exchanged in the transactions. In a peer-to-peer system there are many options that can be used as currency. The types of currencies can be divided into two categories: non-monetary and monetary. The non-monetary systems are simpler and easier to build but, have some limitations. Next, are presented some non-monetary currencies.

Resources: the use of the resources that we have in exchange for what we need in a direct exchange, as used in [2; 10]. For example, exchange disk space for processor time. The direct exchange of resources is also called bartering. It is used mainly to start economies because of the simplicity associated with the fact that it is a non-monetary system. Monetary systems need to give value to something that by itself does not have any value, the money, independently of what is used as money, and that fact makes it much more complex. Also, bartering is safer, because it is harder to deceive someone if the good has to be delivered on the moment of the trade. But it has some disadvantages: one can only trade if one has possession of the resource at the time of the trade. This means that if it is a resource that is consumed but never leaves the possession of value between different types of resources. Besides, some resources cannot be traded only half, so the thing that it is traded for it as to have the same value.

Although traditionally bartering is an operation solely between two actors, there is the possibility of making a barter transaction with more than two actors [2]. In that type of transactions a ring of direct exchanges is formed where someone sends a resource to someone that passes a resource of the same value to other; the other sends to someone else that eventually gives some resource to the original sender.

Multiple virtual currencies: multiple virtual currencies is an approach where any user can issue a currency that can be traded, is used in [13; 14]. This type of economy is the next step after bartering. Instead of trading goods directly there are traded tickets that have the value of the good. This type of economy solves some of the bartering problems since there is no longer the need to have possession of the resource at the time of the trade; it allows the possibility of buying a resource to use later. Also, it is more flexible, because if one has a ticket or coupon that gives him the right to use the resource x, he can trade it instead of using it. Still, this type of currency has some disadvantages, the ticket it is only valid for a specific type of resource, so the problem of conversion between different types of goods remains. Also, the value of the ticket is based on the trust that one have that the entity that issued the ticket is going to fulfil the right that it grants. So one can only trade the ticket with users that also have trust in the person that issue the ticket. Besides, this makes it easier to deceive someone, since it is simpler to trade tickets that do not correspond to real resources, then it is to fake resources.

Monetary systems solve most of the problems that exist in non-monetary systems. The conversion between different goods is now simple because they are priced based on the value of the money. Also, they have the advantage of being more practical. But there is still the need to decide what is going to be used as money:

Real Money: the use of real money has many advantages. The problem of giving value to this type of currency does not exist, since it is already valuable outside of the system. Another advantage is that there exist already many payment systems [12] that store the money of the user and make the transactions. But there are some legal issues [25] and implications that raise many problems. The security issues are much more important because if someone is able to subvert the system the

repercussions are much greater. Moreover, in a peer-to-peer system the paradigm is that there is no overseeing entity, so it raises the problem of who is responsible for preventing frauds from happening. Also, the use of real money makes the system vulnerable to users that have a huge wealth, because puts them in position in which they can monopolize the system.

Virtual money (micro-payments systems): virtual money is a simplification of the use of real money. This type of money has no value outside of the system, so if someone subverts the system there are not very big repercussions. That also implies that the security issues of how to store the virtual money are less important. Moreover, with virtual money users are more likely to allow the usage of that money to be automated. But it has some problems, since initially this type of currency has no value; there is the need to make it have value. People only value money because they believe that, later on, they will be able to trade it for something that they want. So, in order to make the virtual money valuable, one has to make its users trust that the system will have things that they want in the future and that they will be able to trade the virtual money for them. Another problem is that all the virtual money that a user manages to save in that system can only be used in that system. In [23; 40] is presented some work that has already been done in peer-to-peer systems using this type of currency.

Renewable money: renewable money is a special type of virtual money that self re-charges over time, depending on the system policy. The type of mechanism is mostly used when a single entity has control of all of the resources and the users have no way of contributing to the system [14; 20]. It can also be used as a simplification of the virtual money, because it has fewer problems. In a system that uses virtual money if there is more offer than demand, the new users will have difficulty in selling their resources to win credits to use the system; in a self charging system that problem does not exist. To have flexibility, the users can be divided into classes, based on the resources they have, and use that to condition the rate at which their money re-charges.

The choice of the currency should be a careful one, because the type of currency used, due to the implication that it has on the economy, can determine the success or failure of the economic system.

2.1.2 Price definition

The price definition is an important factor of economic models, as it happens with the currency the set of rules used to define prices has a great influence on the success or the failure of the system. The alternative selected defines how the resource owners can make their choices and maximize their objectives. There are many different mechanisms for defining the price in a normal economy. Next we will present the models for price definition presented in the GRACE framework [8] along with some critics:

Commodity Market: commodity market is the traditional type of market. In this type of market the resource owners specify the price and the consumers only have the choice of buying or not. That happens because, unlike other mechanism such as auction or bargaining, the consumers have no direct influence on the price definition. The price definition policy can be *flat*, where the price does not

change for a certain amount of time, or *variable*, where price changes very often based on the amount of supply and demand. The *flat* policy is often used in markets where the supply and demand have very small variation over time. Whereas the *variable* policy is used when there are large discrepancies between the low and high peak of demand or the supply varies widely with some regularity. For example in a cycle-sharing environment probably the supply will increase highly during the night in a given set of time zones.

This type of market is relatively simple to implement, the most complex part is to define how the prices are calculated, and it is mostly used when the market is at equilibrium, because it is very stable. But it has the disadvantage of not achieving an optimal solution, since it does not take into consideration the value that the consumers give to the resource (i.e. their utility). The systems in [9; 18] consider this type of market.

Posted Price: posted price is not exactly a type market, but more of a mechanism that is used by the resource owners to advertise special offers. This mechanism can be used to attract new customers, which normally would not buy or use that service, in order to establish or increase the market share. Also, it can be used to encourage users to use the service in a time of less demand, because the posted prices are cheaper but can have usage conditions associated to them. Although the tactic of reducing the prices can seem to go against the objective of maximizing the supplier profit, because it reduces the profit margin, in some cases it might be better to have a smaller profit than having no profit because nobody is buying or using the service.

Bargaining: bargaining is a mechanism used to set prices that works in the following way: the resource owner establishes a price and consumer makes a bid with a value that is lower than the price asked. If the resource owner does not accept the bid, adjust the price in order to make it closer to the value of the bid. If the consumer does not accept the new price, raises slightly the value offered. They both continue negotiation until they reach a mutually agreeable price or one of them is not willing to negotiate any further. Like the posted price this mechanism can be used to increase the market share or encourage the use of the service in times of less demand. The bargaining method is better for selling objects or services whose value is difficult to define beforehand. Also, it is better in maximizing the profit margin of the resource owner, but the negotiation makes it more expensive (particularly in terms of communication) than the posted price method, so if the value sold is very low it might not justify the use of bargaining [41].

Tender/Contract-Net: tender/contract-net is one of the most widely used models for price negotiation of contracts of great value in the real economy. Most of Portuguese government contracts have to be done by this model in order to ensure transparency. In this model the first step is not done by the resource owner, but instead is the consumer that publishes the requirements and sends a request for proposals. Then the interested resource owners answer by stating what they have to offer and how much it would cost. When all proposals are gathered or the established deadline for receiving proposals is reached, the consumer evaluates the proposals and awards the contract to the most appropriate resource owner.

This model is the one that best maximizes the consumer utility, i.e. solving the problem with the minimum cost possible. However, due to the high cost and time consumption required for the negotiation, its usage is only justified if the value of the contract that is being negotiated is very large. The system proposed in [9] also considers this type of market.

Auctions: as the tender/contract-net model, auctions support many-to-one negotiations. The difference is that, instead of being many sellers and one buyer, in auctions there is only one seller and many buyers.

The three key players involved in an auction are: resource owners, auctioneers (mediators) and buyers. Many e-commerce portals such as Amazon and eBay serve as mediators and act as a trusted third party that regulates the auction process. But in a peer-to-peer environment it is considered that trusted third party does not exist and if the auctioneer is malicious it can subvert the result of the auction. In [30] is presented a protocol for decentralized ascending auctions where the auctioneers are groups of peers. This protocol is able to ensure that the auctioneer is not capable subverting the result of the auction as long as one of the peers in each group is not malicious.

The auction process can have different rules, depending on this rules the auction can be classified into four types: English auction (first-price open cry), First-price sealed-bid auction, Vickrey auction (second-price sealed bid) and Dutch auction.

The English auction is the traditional type of auction. It opens with a minimum bid and after, each buyer successively increases their offer in order to exceed the other bids. When none of the other bidders is willing to raise the price anymore, the auction ends and the highest offer wins the item at the price of its last bid. In principle this type of model is the one that optimizes the resource owner objective, since the iterative raise of the bids forces the buyers to give the real value to the resource. But in [28] they noticed that the users followed the following strategy: when there was little demand the buyers instead of bidding the real value of the resource offered a much smaller value, reducing the seller profit. Other strategy was to bid just before the deadline of the auction, not giving the other buyers the possibility to make a counter-bid.

In the First-price sealed-bid auction the buyers submit their bids without knowing the other's bid. That means that each user only submits one bid, since there is no way of knowing if there is the need to make counter-bid. The highest bidder wins the item at the price of its bid. In [28] is said that in this type of auction the strategies used in the English auction cannot be used since the buyers do not know if the demand is low and there are not counter-bids.

The Vickrey auction is very similar to the First-price sealed bid auction. The only difference is that the highest bidder wins the item at the price of the second highest bidder. This type of auction is used to encourage the buyers to offer a value slightly larger than the real value since they will not have to pay that price but always a smaller amount.

In the Dutch auction the auctioneer starts with a high bid and continuously lowers the price until one of the bidders takes the item at the current price. It is similar to the First-price sealed bid because in both the buyers have no relevant information about each other. This type of auction has the advantage that

it allows the auctioneer to control the speed of the reduction and therefore the time that the auction takes.

Auctions are very popular because they require little information about the item real value or demand. Also, it optimizes the resource owner objective of making the most profit possible. However, this type of model has the costs associated with the auctioneer and it is time consuming.

Bid-based Proportional Resource Sharing/Share Holders: the bid-based proportional resource sharing/share holders' model is mostly used in cooperative concurrency to resources. In this model the resources allocated to each user can either be a percentage of the total resources proportional to the bid made in comparisons to the other bids. Or each user can get a share of the system and then the time that he can use the resources is proportional to his share. One advantage of this type of model is that ensures that there is not starvation of any user and that all users, independently of their importance, are given is fair share of access to the resources. However, this model is made to work in a cooperative environment and in a peer-to-peer system is considered that the users are rational and work in a competitive way [7].

Collective/Cooperative: a collective/cooperative is a business which is run, and often owned, by a group of people who take an equal share of any profits. This model is used by smaller business to meet their economic objectives and be able to compete in an environment where there competitors are very large, for example the competition in a tender/contract-net. An example of this model is the small vine farmers which form a cooperative and sell the wine under the same brand to compete with the big companies.

Monopoly: a monopoly is the case where a single entity is in possession of all of the resources or is the single provider of a determine type of service and dominates the market. In this model the resource owner determines the terms on which the consumers shall have access to the resources. The BOINC system [3; 33] is an example of this type of model.

The model chosen to define the prices influences the ability of the resource owners and consumers to maximize their objectives. Also it can be a factor to attract new consumers or cause them to leave.

2.1.3 Price selection

In an economic model normally the resource consumer has many options of services from which he can choose. The alternatives can offer exactly the same service for the same cost, in that case the selection of the resource owner that is going to provide the service is pretty straightforward. But usually that is not the case; normally each alternative offers a different type of quality of service, which can fully or partially satisfy the requirements of the resource consumer, and a different price. In this case the selection of the right service provider is crucial to achieve the user objective.

In economics, utility is a measure of the relative satisfaction of the consumer with the consumption or purchase of a determined good. Usually the utility is represented through a function, called the utility function. That function can take into consideration many different parameters and it is very important

to the price selection, because the right selection can be made by choosing the option that maximizes the value of the function that corresponds to the consumer perceived utility.

However the work that a user submits is normally not executed as single job, but as set of smaller units. So, the selection of where each job is going to be executed must not only take into consideration the factors or utility that makes that single choice the best. But also the factor that globally reach the objectives of the user for that work, as for example the ability to meet a deadline. In [1] it is presented a broker that selects the service provider based on one of two user policies: budget or time. With the budget restriction the broker tries to spend as little money as possible. The time restriction has two modes of functioning: either the user sets a deadline and the broker tries to meet that deadline spending as little as possible or the broker tries to execute the job as fast as possible without taking into consideration the costs.

In an economic environment the risk is another important aspect to take into consideration in the price selection. More important in a peer-to-peer system where there is no regulating authority, which means that both the resource owners and consumer can try to take advantage of one other without punishment [21]. So, the reputation (section 2.2) can be used as factor for price selection, since it is a measure of the risk of the transaction. In economics the riskier an investment is, the bigger the pay-off as to be in order to justify the possibility of losing money. That means that if the reputation of a peer is low it cannot ask for a high price, because it will not make up for the risk.

While the price definition is the most important factor to achieve the objective of the resource owner, since it defines the price and the buyers have little control over it. The price selection is the most important factor to achieve the objectives of the resource consumer.

2.2 Reputation

Trading in an economic model always involves a certain amount of asymmetric risk (that one of the parts will not fulfil its obligations once the other has committed the resources or currencies) and the reputation is important because it is used to reduce that risk. There is the assumption that the behaviour of someone in the past is a relatively good predictor of their future behaviour. However, in order to use that assumption it is necessary to have some knowledge of the past behaviour of that person, which one might not have. The reputation is considered to be the overall opinion of the system about someone or something and can used as an indicator of the past behaviour.

One way of using the reputation that is used in the real world are the references, which means that someone already has some knowledge about the past behaviour of a certain person and passes that information along in the form of a reference. In [43] it is proposed a system that uses this mechanism.

Besides reducing the risk, reputation can also be used as a mechanism to induce good behaviour in markets with asymmetric information. That concept is not new, in fact several economist have already published work analyzing its proprieties. One of the major auction sites in the world, eBay [15], relies almost exclusive on a system like this to reduce the risk and induce good behaviour on the part of its members.

The system works by encouraging the buyers and sellers to rate each other after each transaction. It is a binary reputation mechanism which means that the rating can be one of two values, "praise" (i.e. positive) or "complaint" (i.e. negative, problematic), together with a short text. These classifications are then made publicly available to all users. For a system like this to work it is important that two properties hold:

- 1. It is optimal to sellers to settle down to a steady-state pair of real and advertised qualities, rather than oscillate, successively building up and milking their reputation.
- 2. The quality of sellers as estimated by buyers before the transaction is equal to their true quality.

The first property is important because if the seller is allowed and chooses to oscillate, because that would result in additional profits, that profit would be made at the expenses of the buyers, which in the presence of competitive markets, would eventually leave. That would lead to the collapse of the system.

The second property is needed to do expectation management, because the classification given by a peer to a transaction is not based on the real quality of the item. Instead, it is given based on the relation between the quality expected and the real quality item. This means that if a buyer receives an item that is in good condition, but for some reason is expecting it to be even better; he would rate the transaction as a complaint, regardless of the fact that he/she received an item in good condition.

Over the years the reputation system of eBay has proven itself capable of providing a remarkable stability. Still it is requires human interaction to give and evaluate the classifications.

2.2.1 Reputation functions

The reputation system collects the classification that the users gave to the transaction. But that information is only useful if it can be used to compare the reputation of one peer with another. So, there is the need to convert it into a value that can be quantified and compared. In the next paragraph there will be a description of the function used to convert the classifications given into a comparable value.

First we have to choose which factors we are going to consider in the function. In [42] the authors identify three major factors to consider when evaluating the reputation:

- 1. The classification that a peer obtains through transactions.
- 2. The number of interactions the peer had with other peers.
- 3. A balance factor of trust, which reflects the trust that there is in the classification given by that peer.

Then the reputation value of a peer u can be calculated by the sum of all the classification given by other peers to u multiplied by the balance factor of the peer that gives the classification, divided by the total number of interactions of u.

The balance factor makes the given function asymmetric. Asymmetric functions consider that some peers are not trusted and that trust is transient. That is important because in [11], it is said that symmetric function are vulnerable to Sybil attacks and badmouthing since they treat every classification as the same. Also the fact that trust is considered transient makes it easier to develop trust in peers to which there has been no prior interaction.

2.2.2 Reputation storage and calculation

The calculation of the reputation value of one peer depends on where that information is stored. In centralized systems, like eBay, the reputation is stored in the server, so it is only logical that it is the server that calculates the reputation value of each peer. This is a simple and effective solution, also since the server is a trusted third party there is no risk of adulteration of the value stored.

However in a decentralized peer-to-peer systems there is no central server or any other trusted third party that can store and calculate the reputation. One option is to store in the neighbours, like in KARMA [40]. The feedback is stored by the adjacent nodes in the DHT¹, this solution is considered relatively safe because the distribution of nodes over the DHT is random, and so it is very difficult to know who is going to be one peer's neighbour in order to have it change the peer's reputation. Nevertheless, the nodes storing the reputation are not trustworthy so the values are replicated into the more than one neighbour, when a peer wants to know someone's reputation it asks all of the neighbours, and in case of receiving different values, uses the majority to reach a decision.

In the EigenTrust Algorithm [22] the reputation is stored locally. Then the algorithm computes a global reputation value for every peer based on the local reputation values assigned to each peer by other peers. This method of calculating the reputation takes into consideration the entire system's history of a peer.

Calculating the global reputation value makes the algorithm more accurate, yet it also makes it more complicated, requiring long periods of time to compute that value. In [26] the authors propose a system that instead of considering the entire history uses only limited information about the peer. The authors show that it is possible still to achieve good results, while reducing the overhead of calculating the reputation.

2.3 Resource discovery

The basis of an economic model is the possibility of selecting the option that maximizes the utility of the resource consumer. In order to make the selection there is the need to know what options are available, for that there is the need to discover the resources available at a certain time. The resource discovery in peer-to-peer systems is divided into three main categories, depending on how the nodes are organized: unstructured, structured and hybrid.

¹ DHT (Distributed Hash Table) is an infrastructure used in structured peer-to-peer systems to organize the peers. A more detailed description is made in section 2.3.2.

2.3.1 Unstructured

In an unstructured peer-to-peer system the nodes are randomly distributed, these types of systems are generally more appropriate for accommodating a highly-transient population due to the low cost of entering and leaving the system. But because there is no information about the organization of the peers, these systems need to use uninformed search techniques that are very inefficient.

Gnutella [5] was one of the biggest file-sharing peer-to-peer systems, it was decentralized and unstructured. In this system each peer was connected to a small number of other peers, the neighbours. The search method was basic flooding, which works by sending the query to all the neighbours and when the neighbours receive it, they forward the same query to all of their neighbours. This search mechanism is not scalable because each query generates a huge amount of traffic that increases exponentially with the number of nodes, so as the number of peer increases the amount of traffic generated by the queries saturates the system. In result, many queries are dropped making the search unreliable. Additionally, due to the high disconnection rate of the peers the network never stabilizes.

In order to prevent the search mechanism blocking the system there are several techniques, such as the use of a Time-To-Live (TTL). The TTL indicates the number of hops away from its source that a query should be propagated to. This limits the amount of traffic generated by each query. However it has some drawbacks, it limits the search to only a part of the system, so the item searched may not be found although it exists in the system. Also, the value of the TTL must be carefully chosen, if too small most queries will return incorrect or not optimal results, if too large the amount of traffic generated by each query starting with a small TTL and increasing it in each attempt.

Another technique is performing random walks [19; 24]. In this technique instead of sending the query to all of the neighbours, the peer sends the query only to some randomly chosen neighbours. If the query does not return successfully is then sent to some of the other neighbours; this continues until the query was sent to all neighbours or returns a positive result. The method reduces in many cases the traffic overhead imposed on the network with the trade-off of a highly variable performance and, in contrary to flooding, the number of query replicas does not increase with the hop distance.

Kazaa [5] uses a hierarchic approach with two classes of nodes, super peers and ordinary nodes. The super peers connect between themselves and form an unstructured overlay network while the ordinary nodes are each on connected to one of the super peers. Each super peer maintains an index of the files present in the ordinary node that are connected to it and the searched is made only among the super peers. This technique allows the use of flooding while maintaining scalability, since the number of nodes search is much smaller. Also, it has been demonstrated that nodes with low bandwidth and less computational power were the ones being saturated and slowing down the search process; this approach take that fact into consideration and therefore it isolates the slower nodes from the search process.

2.3.2 Structured

In a structured peer-to-peer system the peers' distribution follows a rigid organization over an indexing service based on hashing, known as Distributed Hash Table (DHT). Peers and keys are mapped through a hash function which allows the finding of the peer corresponding to a key in a very efficient manner. The number of messages grows smoothly with the number of peers. In this way they solve the scalability problem of unstructured systems, but have the disadvantage of being less suitable for highly transient populations due to their strict organization of the nodes which implies high costs for entering and leaving the system.

In Chord [36] the keys and nodes are mapped over m-bit key space and the key is assigned to the first node whose ID is equal or greater than the value of the key. Chord distributes its nodes over a onedimensional ring according to their ID, so in order for it to work a node needs to know his successor. To locate the node corresponding to a certain key the queries travel through the ring always in the same direction (clockwise or counter-clockwise) until it reaches the desired node. However this mechanism requires O (N) messages to locate the node, which is highly inefficient. To speed up the lookup process, each node maintains a table with *m* entries. In the first entry of the table the node stores a pointer to the node that is responsible for the key half-ring away from it, in the second entry to the node responsible for the key one-quarter away and on the third entry the one one-eighth away and so on. So before sending the query to its successor, a node checks its finger table and if one of the entries points to a key that is lower than the one it is searching, it sends the query directly to that node further away as possible, skipping the nodes between. This emulates a binary search, thus requiring O (log N) messages to locate a node corresponding to a certain key. In order to maintain its rigid structure, Chord periodically runs a stabilization protocol, where if one node fail its successor becomes responsible for its keys. In order for it to work each node needs to maintain a pointer to its predecessor. The update of the systems in case of a node join, leave or fail requires O (log² N) messages.

The CAN (Content Addressable Network) [29] uses a virtual *d*-dimensional Cartesian coordinate space to map the keys onto to nodes. The coordinate space is divided into zones, which are segments of the space, and each node is responsible for a certain zone. The keys consist of *d* numbers and correspond to a point in the coordinate space and the node responsible for that zone is the one responsible for that key. Each peer is connected to its next and previous peer in each dimension. In order to do the lookup for a certain key the CAN uses a greedy strategy where it sends the message to the neighbour that is closer to the key until it reaches the desired location. This way, the lookup will follow a straight line through the Cartesian space from source to destination. The lookup mechanism to function it requires a continuous coordinate space without any unassigned zones. So when a node leaves the system, the zone of one or more neighbours is enlarged in order to contain the zone that was left unassigned. The creation of a new zone to allow the join of a new node is made by splitting one the existing ones. Nodes joining or leaving have a localized effect and require only O (*d*) messages to update the system.

2.3.3 Hybrid

Unstructured systems allow a random distribution of nodes, which have the advantage of being suitable to highly transient populations, but make the search very inefficient. Structured systems organize the distribution of the peers in a strict way, which enables a very efficient search, but does makes joining and leaving of peers very costly. Hybrid systems try to maintain the efficiency of the search of the structured systems, while employing a less strict organization, thus making them more suitable for transient populations.

In Pastry [31] each peer has a unique 128-bit node identifier (nodeld) that is used to indicate the node position in circular space. The nodeld is assigned randomly when a node joins the system, so with high probability the nodes with adjacent nodelds are diverse in geography or jurisdiction. However Pastry takes into account network locality and seeks to minimize the distance messages travel, according to a scalar proximity metric like the number of IP routing hops. Each node in Pastry maintains the following state: a routing table, a neighbour set and a leaf set. The routing table has $log_2^b(N)$ rows with 2b -1 entries each. The entries at row n of the routing table refer to nodes whose nodeld shares the present node's nodeld in the first n digits. This means that each entry has many possible nodes, the choice of the node is made based on the proximity metric. The neighbour set contains the M nodes which are closest to the node according to the proximity metric. The leaf set is the set of nodes with the |L|/2 numerically closest larger nodelds, and the |L|/2 nodes with numerically closest smaller nodelds, relative to the present node's nodeld. The routing in Pastry is made by first checking if the key falls into the range of the nodes in the leaf set. If so, the message is sent directly. If not, then the routing table is used to do the routing in a tree-like manner. The routing process is done in less than $log_2^b(N)$ steps and will succeed unless either half of the leaf set nodes fail simultaneously. The neighbour set is used to aid new nodes join the system. The nodes that are closest to the new node are likelier to have a similar state, thus providing a good starting to point for the initialization of the entering peer.

2.3.4 Complex resource discovery

So far the resource discovery described only considered exact match queries of a single value, the key, that are mostly used in file-sharing systems. But in a cycle-sharing environment the search has to take into consideration multiple parameters that might have a range of values which are acceptable, more like in Grid environment. For example, one peer may want to discover the nodes with a processor speed between 2 and 3GHz and from 1 up to 2 GB of RAM memory.

In [19] lamnitchi et al. propose a fully decentralized architecture for resource discovery that deals with requests for a set of desirable attributes rather than a global unique identifier. In this architecture, participants are called Virtual Organizations (VO) and can be home users or institutions. Each VO publishes information about one or multiple of its resources on one or more local servers, called nodes or peers. To discover a resource the user sends a query to a known node. If the query request matches locally, the node responds with a matching description. Otherwise it forwards the request to

another node, the other node does the same until the query matches or the TTL expire. The forwarding of requests is made based on one of the following strategies: random walk, learning-based, best-neighbour, learning-based + best-neighbour. In the random walk the request is sent to a randomly chosen node. In the learning-based the node remembers the past answers and sends the request to a node that had already answered to similar query, if there is no relevant experience a node is chosen randomly. In the best-neighbour strategy the node registers how many answers each neighbour has provided and sends the request to the neighbour with the highest number. The learning-based + best-neighbour is identical to the learning based, but when no relevant experience exists the query is forwarded to the best neighbour. Nevertheless, this architecture is based on unstructured peer-to-peer systems, so it has the same disadvantages.

In [6] Andrzejak et al. propose an extension to CAN that allows ranged queries. In the extended CAN the "objects" are pairs (attribute values, resource id), where the attribute value is a real number. Only a subset of nodes participates, called the interval keeper (IK), and is responsible for storing the pairs of a certain interval. Each server in the Grid reports its current attribute value to an IK with the appropriate interval. To support multiple attribute queries the system must have one DHT for each attribute, depending on the characteristics of the attribute it will be used the standard or extended version of CAN. The query is split into multiple smaller queries, one for each attribute, that are solved separately and in the end the results are concatenated in a join-like operation.

In XenoSearch [35] it is proposed an extension to the Pastry system. As in the extended CAN, each attribute is mapped into a different DHT and the query for each attribute is resolved separately. Ranged queries are possible due to the fact that the information is conceptually stored in a tree, where the leaves are the XenoServers and the intermediate nodes are aggregation points (AP). Each AP summarizes the values of the nodes below it in the tree, the key of the AP is a prefix of the child nodes IDs, so it possible to determine the range of values of the child nodes.

The system presented above needs multiple DHT to support multiple attribute queries and has the associated overhead that maintaining all of them requires. In [32] Schmidt et al. propose a system that supports multiple attribute queries using a single one-dimensional DHT. The system uses a space filing curve which maps all possible *d*-dimensional attribute values to a single dimension. Attributes are mapped onto nodes by interleaving their binary representation. For example, a resource containing three attributes with values (3, 2, 1) is represented in binary as (11, 10, 01), so it will store in the node with the ID 110101. Notice that as the number of attribute increases so does the size of the ID. Ranged queries are possible by leaving some undefined bits that can have any value. For example the query of resources with attribute values (1, 2, 0–3) is represented as 01*00*. However the range query sizes can only be powers of two and can only start from values that are also powers of two.

3 Economic Model

The economic model proposed, called Gridlet Economics, is designed to be applied on top of a peerto-peer cycle-sharing system. In this type of systems the users make their computers, and respective computational resources, available to be used by the other participants. Then, when a user wants, he can submit jobs that are executed on the resources of the other users of the system, making its execution much faster. In order to make it possible for the job to be distributed over the resources available in the system, it is split into smaller work units. These units, called gridlets, are the main input of the model and it is assumed that an existing layer is responsible for their creation and the aggregation of the result of their execution, such as that described in GINGER [27; 39].

In practice, the objective of the model is to offer a decentralized mechanism that maps the gridlets submitted to the computers where they will be executed. The selection is done according to a set of requirements that correspond to the user utility. Since this is an economic model the users will buy the right to use the resources of the system. For that, a system of credits is used, which also serves as a control mechanism of the relation between how much a user contributes and consumes system resources. A reputation system is used as well to ensure that malicious nodes are not able to take advantage of the system.

This chapter is organized in the following sections: **Model overview**, in this section we present the basic characteristics of the model operation, how the information about the available resources is structured and stored, the algorithm that determines which node will execute a given gridlet and the mechanism used to represent the user utility; **Credit System**, this section describes the economic aspects of model, such as the currency used, how the payments are made or the price charged is defined; **Reputation system**, in this section we present the mechanisms that allow the system to operate in the presence of misbehaving nodes and give it the ability to offer different quality of service depending on the user class; and **Node Dynamics**, this section describes the steps required for a node to enter or leave the system and the procedures that make the model tolerant to faults.

3.1 Model overview

In this model the computers present in the system, called the nodes, can be classified as producers, if they are contributing with resources to the system where gridlets can be executed, or consumers, if they have gridlets being executed in the system and therefore are consuming the resources of the system. Although a node can have both classifications at the same time, normally it will alternate between them, since when it is a consumer it will most probably not contribute with its resources to the system, but instead use them to also execute some of its gridlets.

The model also uses a hierarchical approach with two classes of nodes, brokers (similar to super peers) and ordinary nodes. The brokers maintain a global distributed index where all the nodes that are contributing to the system are registered, and use it to select the executor of a gridlet, i.e. the

producer that will execute it. Although the classification of the nodes is independent of the division in classes, it is considered that the brokers will not be producers and therefore will not execute gridlets. It is done in this way because if a broker had to simultaneously execute a gridlet and make the selection of an executor, both activities would be slower, therefore, since the selection of executor is a crucial element of the model precedence is given to that task. Besides, when the brokers are selecting a producer to execute a gridlet, they are already contributing with resources to the system. So, a possible conflict of interest could arise, similar to inside trading, because that node would be at the same time, the selector and the selected for the gridlet execution. Nevertheless, in a smaller system brokers may also act as producers, but the two roles should be implemented in separate processes.

All the nodes in the system will be distributed over a Chord [36] ring. The use of this look up service provides an efficient mechanism for basic communication and a unique ID to address univocally each node that can be maintained between sessions. Also, the brokers are defined as the nodes that are responsible for a predefined set of keys (e.g. 1000, 2000, etc.) in the ring. This way when a node wants to communicate with a broker, only has to calculate the closest predefined key and send the message to it. This allows a transparent change of the node that is acting as the broker and an even distribution of the load across all them. Nevertheless, all brokers can be easily found, which means that if the user wants, he can choose to use another one. In addition, with this mechanism the number of the brokers in the system can be controlled by changing the set of keys and the bits in the chord ID.

The basis of this economic model is the transaction, where the consumer pays to have its gridlets executed on the resources available in the system. The payments are made using credits, a currency of a virtual money system. The execution of each gridlet is considered a different transaction and it starts when the gridlet is generated by the consumer. First, it attaches to the gridlet the requirements specified by the user, and that represent the user utility, and then sends it to a broker (Fig 1 - step 1). Next, the broker that receives the gridlet, cooperating with other brokers, uses the distributed index to select the node that, according to the requirements of the gridlet, is better suited to execute it (Fig 1 - step 2) and passes the gridlet to that node (Fig 1 - step 3). If the node selected is idle it will

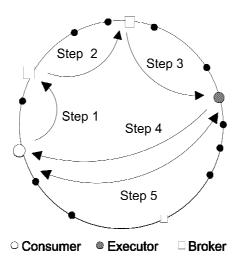


Figure 1 - Steps taken during a transaction

immediately execute the gridlet, otherwise it will put it in a local queue to be executed later. During the execution, the producer monitors the resource consumption and, after the execution terminates, sends the result to the consumer along with an invoice (Fig 1 - step 4). However, if the consumer is not online to receive the result, it is stored in another node of the system, the **keeper**, and the consumer can retrieve it when it re-enters the system. After receiving the result, the consumer pays the invoice, which might include the nodes that stored the result, and classifies the producer. Subsequently to collecting the payment the producer classifies the consumer, thus ending the transaction (Fig 1 - step 5).

3.2 Market Square

The market square is the distributed index maintained by the brokers where the producers advertise their resources, so that they can be selected to execute the gridlets of the consumers. In essence, it is a distributed table that contains an entry for each of the nodes that are contributing with their resources to the system. Each entry has the Chord ID of the node and its characteristics (price, CPU speed, memory size, OS installed, etc.).

Though, if the market square was a simple table, as the number of entries grows it would become impossible to search through it. So, the table is indexed by a set of predefined characteristics, called the **unit of cost**. These characteristics will be arranged in a way that makes it possible to travel through the index in ascending / descending order or go directly to a given point. This implies that the values of the unit of cost will be compared, so they have to be scalars with an ordering relation among them. The characteristics selected to belong to the unit of cost should be characteristics in which most of the users have an interest in, since the search is primarily done on them. This decision is very important and should be done carefully, because it will affect the result of the selection of the executor. An example of a unit of cost might be CPU speed or number of cores, memory size and network bandwidth, as they are characteristics that will probably affect the execution of mostly every gridlet.

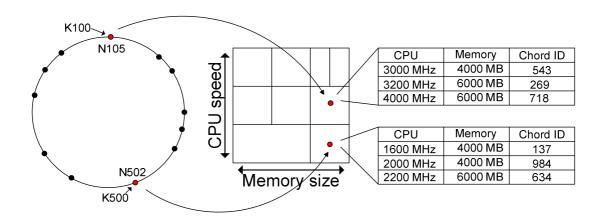


Figure 2 - Distributed index

However, in a peer-to-peer system it is not possible for one node to store information about all the other nodes in the network, so that is why the index is distributed among all the brokers. In order to distribute the index among them without losing the ability to efficiently search through it, the brokers will organize themselves in a d-dimensional CAN [29], where each dimension corresponds to a characteristic of the unit of cost. Then, each broker has the part of the index which corresponds to the characteristics that match the zone for which it is responsible. This means that the node responsible for the zone between 1950 and 2050 in the dimension of the CPU speed will have the index of the ordinary nodes that have the CPU speed in that range (Fig. 2). In this way, it is still possible to travel efficiently through the index using the CAN routing mechanism. Though, normally the range of values and scale will differ from characteristic to characteristic and, if those exact values are used to define the CAN dimensions, this would hinder its routing system. So, instead of using the actual values of the dimensions, a canonical representation is used. For example, from 0 to 100 and the conversion is made by calculating a percentage against the difference between the bottom and top value.

3.2.1 Specifications and evaluation

Specifications are the representation that is used to express the characteristics of the resources made available by the *producers* and the utility function of the *consumers* for the *gridlet* execution. In order to be able to fulfil the requirements of a cycle-sharing environment, that representation has to be expressive and flexible. In this model it is used an adaptation of the Utility Algebra describe in [34]. Next we describe how it can be used to represent the *producer* characteristics or the *consumer* utility, though we refer to the article for a more detailed description.

The Utility Algebra uses XML to represent the information, so it is simple to use to represent the characteristics of the *producer*. Each characteristic is translated into a "resource" tag with a particular name. Inside the "resource" tag, more tags are inserted to represent the specific characteristics of that attribute and its values. In Figure 3 we give an example of the XML file that represents a *producer* with a CPU with four cores, each with 2.2 GHz, and 4 GB of memory.

The representation of the *consumer* utility follows the same concept used to represent the characteristics of the *producer*. However, since the utility function is more complex, it has to be more expressive. Specifying only a single value for a requirement limits the consumer to specifying the maximum or minimum value that it will accept, which implicates a binary satisfaction classification where the node is either accepted or rejected. This is rather inflexible and the fact that a node does not meet that value does not necessarily means that his utility is 0.0. So, in the utility specification the requirement can also be specified by a range of values and an indication of how well they satisfy the requirement. Additionally, the user might also specify the priority of requirement, i.e. if a choice has to be made between trying to maximize two different resources that are exclusive, which one would he preferred to be maximize first. This can be done by giving a weight to each requirement and multiplying it by the value of utility. This aspect is necessary mostly for the characteristics of the unit of cost, mainly because the search is done across different zones of the index, according to its values and there is the need to direct it (more details in section 3.2.2).

However, the utility of each characteristic of the producer by itself is not enough to select the node that will execute the *gridlet*. It is necessary to evaluate them as a whole in order to reach an aggregated utility value for that *producer*. That value is then used to compare that node with the other possible alternatives and select the more suitable node to execute the *gridlet*. So, the evaluation of the actual utility value of the producer is done calculating the value of each requirement separately and then combining them by using the following logical operators: *and, or.* The logical operator *and* returns the sum of all the requirements inside it and the logical operator *or* returns the maximum value of the value of the value of the actual utility value of the actual utility value of that producer.

		<minnumber>4</minnumber>
Producer characteristics	9	<util>1.0</util>
1 <resource name="CPU"></resource>	11	<range></range>
2 <config></config>	12	<minnumber>2</minnumber>
3 <processorcores></processorcores>	13	<util>0.5</util>
4 <pre><value>4</value></pre>	14	
5	15	<range></range>
6 <processorspeed></processorspeed>	16	<minnumber>1</minnumber>
7 <value>2.2</value>	17	<util>0</util>
<pre>8 </pre>	18	
9	19	
10	20	
<pre>11 <resource name="memory"></resource></pre>	21	<requirement></requirement>
12 <config></config>	22	<resource name="Memory"></resource>
13 <size></size>	23	<weigth>1</weigth>
14 <value>4000</value>	24	<config> <memorysize></memorysize></config>
15	25	<range></range>
16	26	<minnumber>3.0</minnumber>
17	27	<util>1.0</util>
	28	
Consumer Utility	29	<range></range>
	30	<minnumber>2.0</minnumber>
1 <requirement></requirement>	31	<util>0</util>
2 <requirement></requirement>	32	
3 <or></or>	33	
4 <requirement></requirement>	34	
<pre>5 <resource name="CPU"></resource></pre>	35	
6 <weigth>2</weigth>	36	
<pre>7 <config> <processorcores></processorcores></config></pre>	37	

Figure 3 – Example of the XML representation of the producer characteristics and the consumer utility using the partial utility algebra

3.2.2 Selection of the executor

The selection of the node that will execute the gridlet is done by evaluating the entries of the market square according to the requirements specified in the gridlet, which represent the user utility, and then choosing the node that is better suited to execute it. This means that all the nodes contributing to the system have to be published in the index of the market square, otherwise they will never be selected to execute a gridlet and, therefore, it is as if they were not contributing. However, as the number of entries of the index increases, it would become unfeasible to evaluate them all. Furthermore, the index is split into zones that are stored in different nodes. So, instead of doing a full index search, the search

starts at the point that is more likely to maximize the user utility and stops when it estimates it that has reached the best alternative. This sometimes also happens in real economy, where consumers are unable to check the individual price of a multitude producers or sellers.

To find the point that is more likely to maximize the user utility, the unit of cost is used. For that, it is assumed that those characteristics have a great interest to all of the users and also that they all agree in whether they should be maximized or minimized. In an economic cycle-sharing environment this can be easily achieved, if the characteristics considered are features such as price, processor speed or network bandwidth. So, in order for the search to start in the point most likely to maximize the user utility, the first broker, which is the one that receives the gridlet from the consumer, uses the routing of CAN to send it to the point which corresponds to the maximum / minimum limit of the dimensions of the characteristics of the unit of cost that should be maximized or minimized, respectively. When the gridlet reaches the best suitable point, a local search is performed, which is made by evaluating the nodes in that part of the index and determining the utility of the best one. Then, an estimation of the values present in the adjacent zones is evaluated. The adjacent zones correspond to the neighbours in CAN, so this is called the **neighbour search**. This is done to estimate the utility that could be achieved if a local search was done in one of those brokers. If the utility of the node selected locally is higher than the one of the best neighbour, the gridlet is sent to that node to be executed. Otherwise, the gridlet is sent to the broker responsible for best adjacent zone, which repeats the same local search steps. The search stops when a node is selected, or neither the node selection nor the neighbour selection returns a satisfactory result. In that case, the search fails and a notification is returned to the node that submitted it to the system. Figure 4 presents the pseudo-code for search in the index.

```
search_in_index (gridlet) {
    best_node = local_search (gridlet.specifications);
    node_utility = best_node.utility;

    best_neighbour = neighbour_search (gridlet.specifications);
    neighbor_ utility = best_neighbor. utility;

    if(node_ utility < 0 && neighbor_ utility;

    if(node_ utility >= neighbor_ utility)
        best_node.execute (gridlet);
    else
        best_neighbor.search_in_index (gridlet);
}
```

Figure 4 - Pseudo-code for the search in the index

The search is directed in a contrary direction to the one indicated in the unit of cost, i.e. the search can only travel down in the characteristics that are supposed to be maximized and up in the ones that

should be minimized. This means that only the neighbours that respect this rule are considered in the neighbour search. That restriction is applied to avoid loops without requiring the brokers to maintain state regarding ongoing searches, which is a great advantage when considering a great number of simultaneous searches, because it significantly improves scalability and reliability.

3.2.3 Occupation

In a scheduling mechanism it is very important the ability to distribute the jobs efficiently across all the available resources regarding load balancing and system utilization. This is important, not only when the nodes in the system are idle and available to execute the gridlets, but mainly when they are occupied, and have a queue of jobs waiting to be executed. Therefore it is essential that the selection of the executor takes the producers occupation into consideration.

Since the occupation can be measured by counting the number of *gridlets* that are waiting to be executed in a given node, plus one if it is occupied executing a gridlet, it can be represented as a scalar and treated as any other characteristic. Nevertheless, unlike the other nodes characteristics, such as memory size or CPU speed, that do not change over time, the occupation is constantly changing, and therefore it cannot be treated exactly in the same way. The initial occupation of a node is specified by the node as the other characteristics, but it is automatically incremented by the *broker* when it sends a *gridlet* to be executed in that node. However, there is also the need to decrement that value when the node finishes the execution of a *gridlet*, so when the execution finishes the node sends an update message to the *broker* that contains its entry informing that the execution has ended. Additionally, the occupation can also be decremented by the fault tolerance mechanism described in section 3.4.2.

With this information, a requirement can be created that reduces the classification of a node according to its occupation, this way, depending on the consumer utility the selection of the executor can give precedence to nodes that have a lower execution queue. Moreover, if that requirement has enough weight it is able to normalize the execution queues of all nodes, thus achieve a good system load balancing.

3.3 Credit system

In the model proposed, the nodes that use the resources system, the *consumers*, pay the nodes that contribute, the *producers* and the *brokers*, for their services. The payments are done using credits, a currency of a virtual money system. We use virtual money because it has fewer security concerns and also because the operations are done automatically, which would be a problem if real money was used. This means that in order for the model to operate it is necessary to have a virtual money system, however since there was already done extensive work in that area, which produced several different alternative systems [23; 40], it is considered to be outside of the scope of this work. Moreover, the functioning of the model is independent of the type of virtual money system used, as

long as it supports the functionality described in this section, so in this model it is assumed that another layer provides that functionality.

In this section we describe the rules used to define who gets paid in each transaction and how much. Also, we present how the prices are automatically defined by the *producers* and the how an analysis of the market state (resources offered, prices asked, etc.) can be made. In the last sub-section is explained the procedures required to maintain the model operating over a long period of time without running out of credits.

3.3.1 Payments

As it has been said before, the consumers pay for the execution of their gridlets, which creates the need to pricing, which defines how much they will pay. However, the consumption of resources that occurs during an execution can vary much from gridlet to gridlet and it is difficult to estimate beforehand how much resource consumption there will be. This means that if the total price charged for the execution was determined beforehand, one of the parties would most likely lose with that transaction. So, instead of determining the price for the entire execution the producer defines a fee, which is the value that will be multiplied by the resources used (in essence, the unitary price charged). This fee can be the same for all the resources or be specific to each resource in particular. The definition of the value of the fee is determined as it is done in the Commodity market, which means that the producer is the only responsible for its definition. It is then published it in the index and this way, the fee is incorporated in the selection of the executor and selected according to the consumer utility.

The brokers are also contributing to the system, in fact they ensure that resources are discovered for gridlet execution, however if only the execution of gridlets is paid, that means that they are not rewarded for their contribution. So, in order to compensate them, they charge a tax for each transaction in which they participate. However, due to the high number of brokers that participate in a search, it is not feasible to pay a percentage to all them. Because for that to be done the taxes would have to be very high or the value paid to each one would not be relevant.

The brokers that participate in the selection of the execution can be divided into two categories according to the task that they perform: the ones that simply route the gridlet to the point where the search in the index starts, which is a task that requires very little work, and the brokers that do a local and neighbour search, which are tasks that consume more resources. Due to the amount of resources that each broker uses, it is only fair that the ones that do the local and neighbour search be the ones being paid. However, depending on the requirements and the state of the system this can still mean a large number of brokers. Nevertheless, since the search starts at the point that is most likely to maximize the user utility, it can be assumed that most of the searches will stop in the first broker that does a local search, unless that broker is full. This means that if a node did a local search and it failed, most likely it has already done many successful searches. So, it is defined that only the broker that does a successful local search is paid, which is the last broker to participate in the search and

therefore also the one responsible for the mechanism of fault tolerance of the gridlets execution (described in section 3.5.2).

However, there is one problem, a broker that stays with a part of the index less wanted or populated will do fewer local searches and therefore will receive fewer taxes. This means that node, despite the fact that it is contributing to the system, would not receive any credits and therefore would be harmed for being a broker. In order to prevent this problem, the broker that first receives the gridlet from the consumer will also get paid a fee. This way, one of the taxes will be distributed uniformly among all the brokers, since the selection of the broker by the consumer is random, and another is paid only to the ones that do most of the work.

A special case is when the consumer is not present in the system and therefore cannot receive the execution result. When this happens, another node of the system stores the result for him, since that node also uses its resources to the benefit of the consumer, it should also be compensated. So, there will be a fee which will be charged for storing the result. However, since the consumer cannot select the node in which the result will be stored, the fee that will be charged by the node that stored the result will be fixed for the entire system.

Node	Multiplier	Partial value	Total value
Consumer	- 100 %	- 500 - 50	- 550
Producer	90 %	500	450
Broker 1	4,5 %	-	22,5
Broker 2	4,5 %	-	22,5
Redirector	1 %	-	5
Keeper	10 hours	5	50

Table 1 – Example of the credits paid by the consumer for a gridlet execution that cost 500 credits and which the result was stored in the keeper for 10 hours.

If the mechanism of selection of the brokers (section 3.5.3) is used, the node that redirects the messages to the real broker should get an incentive to do its task. However, since this is not a task that consumes many resources and does not prevent the node from executing gridlets, the value charged should be rather small. Therefore, it will not have a great impact on the final price of the transaction. Table 1 shows an example of the values charged in a transaction.

3.3.2 Variable price policy

To encourage the contribution in times of greater demand, and also to encourage the use of the system in times of lesser demand, is used a dynamic price definition referred to as the variable price policy. This means that the fee asked by the producers will vary according to the relation between the supply and the demand; when the demand is greater than the supply the fee will be higher and when the demand is lower than the offer the fee will be lower. However, in order to change the value of the

fee accordingly, the user must be always monitoring the relation between the demand and supply, which would force him to be constantly checking the state of the system. This is not feasible, so the definition of the different fees changes according to the perceived variation in the demand and the supply is done automatically and mostly locally.

The simplest way that a node has of evaluating the relation between the demand and the supply is looking at his own occupation. As it was said before, the occupation is the number of gridlets that were assigned to a producer to be executed and either being executed or waiting to be executed. Then, according to that value the demand and supply can be roughly classified using the following estimation rules:

- If the occupation is higher than 2, the demand is estimated as higher than the supply.
- If the occupation is 1 or 2 the demand is similar to the supply.
- If the occupation is 0 the demand is lower than the supply.

With this information the node can automatically raise or lower the fee asked, the user only needs to define the value that is incremented or decremented in each price update and the time interval between them.

However, this is a competitive market place, where each node wants to be selected to execute the largest number of gridlets possible for the highest price possible. Therefore, in practice the nodes compete for the gridlets, because if one is selected it means that the others are not. So, each producer must not only look at its fee and occupation, but should also take into consideration the fee and occupation of the competitors. But, as it happens in the real world, due to the large number of competitors it is not viable to analyze them all. So, only the closest competition, the nodes with similar characteristics are considered, since those are the ones more likely to receive the gridlets that could be his. The best way of getting that information is through the broker that has its entry of the index, seeing as nodes with similar characteristics will have their entries stored either in that broker or in its neighbours. Therefore, instead of only looking at its occupation, the producer asks the broker where it is registered for the average of the occupation and fee of its closest competition may only include the nodes registered in that part of the index or also consider the entries of the neighbours in the price dimension. Since this values are no longer integers the estimation rules are adjusted:

- If the occupation is higher than 1.5 the demand is higher than the supply.
- If the occupation is between 0.5 and 1.5 the demand is similar to the supply.
- If the occupation is lower than 0.5 the demand is lower than the supply.

Since this information is based on the occupation of many nodes, it is more stable, and therefore also makes the decision of changing the fee more stable and less susceptible to wide and frequent fluctuation.

Nevertheless, there is a special case, when the occupation of the node is constantly very different from its competitors that information should not be used. That is because most likely the node has, or has lacks of, one characteristic, like a rare application or codec installed, that distinguishes it from the other nodes and therefore they are not really competitors. In this case the producer should only look at its own occupation in order to avoid being influence by information that does not apply to its case.

To further refine the automatic definition of prices, there is another aspect that can also be taking into consideration, the tendency of the market. The tendency of the market is calculated by comparing the current occupation with the values previously measured in order to determine if the demand is raising or declining. The value is then used to limit the changes in the fee that are likely to be contradicted in the near future. This means that if the tendency is declining, the fee is not raised and if it is raising the fee is not lowered. This way, the node can anticipate a shortage of gridlets and increase beforehand its execution queue or profit more from great demand by charging higher prices from the beginning.

3.3.3 Market analysis

When a producer starts contributing to the system, it requires information about the state of the system at that time, in order to define the initial fee asked. This information is also needed when the user wants to submit gridlets into the system, otherwise he cannot make an informed decision about the requirements defined or even decide when it is the best time to submit the gridlets. For this purpose, the brokers provide a service called **market analysis** that allows the users to have a partial view of the state of the system.

Similar to what happens in the automatic price definition, in order to determine the initial fee the producer will want to have an overview of the occupation and fee asked by the nodes that have similar characteristics to its own that are already in the system. However that node is neither yet registered in any broker or nor is it possible to determine the point where its entry will be stored, since it still does not have its fee defined. So, instead of querying the brokers for the occupation of the entries near a random point, the producer asks for the occupation of the nodes across the line that is achieved by varying the fee between the minimum and maximum values allowed and fixing the remaining characteristics to the value of the unit of cost of the producer. This way the market analysis returns an overview of the closest competition of the node independently of the initial fee defined.

In order to get an analysis of the market, the entering producer sends a message to the broker that corresponds to its characteristics and to the lowest fee possible, the dimension lower bound. The broker then redirects the message to the upper neighbour of the fee dimension whose zone also matches the others characteristics. This way, the message travels along the desired line and retrieves the prices and occupation of the zones from where it passes. That information is separated into ranges which correspond to the index zones through which messages passes and, in the end, is returned to the producer that submitted it. The producer analyzes the result of the query and based on that information decides the fee that it will ask.

The market analysis done by the consumer is made also using the same mechanism. However, the consumer is not interested in a single set of characteristics. So, in order to get a broader overview of the state of the system, instead of doing a single market analysis, the consumer samples multiple characteristics. Since this is not an automatic process, the user can decided how many samples are done until he is satisfied with the overview of the system achieved, or until the variance falls into a certain threshold.

To reduce the number of market analysis messages that travel between the brokers, the values returned can be cached. Since the first broker contacted to do a market analysis is always the one that corresponds to the lower limit of the fee dimension, the cache value is stored there. The cache system can be used because the market analysis does not need to be completely up-to-date, since it is only used to give an estimate and not an accurate description of the state of the system. Moreover, seeing as the values returned are divided into ranges the chances that a cache hit happens are very high.

3.3.4 Shortage of credits

In order to achieve long term sustainability in an economic model it is necessary that there are constantly credits being exchanged in transactions, because otherwise the systems stalls and might collapse. However, there are two situations that can prevent this by creating a shortage of the credits being exchanged: the *deflation* and the *monopoly*. This also happens in real economy where decrease in currency produces a recession.

The deflation is a situation where the credits are taken out of the system. This happens because the credits which belong to the nodes that leave the system permanently become unreachable and therefore the number of credits being used in the system decreases. Even though this can be contradicted by having new nodes entering the system with new credits, it is not possible to guarantee that the amount of credits coming in is enough to compensate the amount moving out. So, the solution is to determine which credits are unreachable and reinsert them into the system. In order to detect these situations it is defined an expiration time for the accounts. This value is extended when the user enters the system, which means that if a user is too long without logging into system, his account is closed and his credit removed from the system. Then, in order to reinsert those credits into the system. If the amount of money passes below a determined limit, it is calculated how many credits are necessary to raise the total back to normal levels. That value is divided by the number of active accounts and the result added to all of them. This way, it is sought that there are always credits that leaves the system.

The monopoly is a situation where a single node or small group of nodes (oligopoly) controls all or most of a specific type of resources, which in this case are the credits. This situation is also a threat to the long run of the system for two reasons. The first reason is because if a node occupies with his gridlets all the producers of the system at the same time, it prevents the other nodes from also using

them, therefore rendering the system useless for most users. If this is done for long enough it can lead to their abandonment of the system. The other reason is because if one node keeps all the credits to himself and do not use them (credit hoarding), the remaining nodes will run out of credits to use, similar to what happens in the deflation. So, in order to prevent this from happening a time stamp is placed to force the node to use his credits, after this time has passed the credits are considered lost and removed from the system. The credits removed are included in the next deflation verification and also redistributed. This way, the users are encouraged not to hoard credits, which help keeping the economy alive and emulate the natural inflation of the currency.

3.4 Reputation system

In every transaction there is the risk that one of the parts might not behave properly and try to take advantage of the other. In peer-to-peer systems this is an even greater problem because the anonymity of the Internet gives the users a sense of impunity, which combined with the absence of a controlling third party, makes users feel that they do not have to behave properly. If not controlled, the problem of the malicious nodes can make most users leave the system and lead to its collapse. So, in order to prevent that type of nodes from being able to take advantage of the system, or each other, a reputation system is used which helps to identify them and isolate them. However, since the model is independent of it, the details of storage and calculating formulas of the reputation are considered to be outside of the scope of this work.

Nevertheless, the types of users are not limited to bad or good according to their behaviour. In a peerto-peer cycle-sharing system there can be many different types of users depending on how much they contributed, how much time they spent in the system, if they are registered, etc. Therefore it is important that the model is flexible enough to treat them differently, depending on the type of user that they are. To do so, the nodes are divided into classes and in this section we describe the aspects that can be changed in the way the requests are treated, in order to offer different quality-of-service for the different classes.

3.4.1 Misbehaving nodes

The nodes are considered to be misbehaving if they do not follow the rules of the model. But it is assumed that they do that not because they want to destroy the system but because they want to gain more from it than what they deserved. Since the main interactions in the system are the transactions, it is also when the misbehaving nodes are mostly likely to act. As such, seeing as they are done between a consumer and a producer, it was analyzed how they could take advantage of each other.

As a producer participating in a transaction, the user can take advantage of the consumer in two ways: fraud and overpricing. It is considered fraud when the producer instead of executing the gridlet returns a fake result and asks to be paid. When this happens, and it is detected, the consumer gives a bad classification to the transaction and refuses to pay.

Overpricing is when a producer claims that the execution used more resources than it actually did and this way tries to charge a price higher than it should. Since it is difficult to know how many resources an execution will consume without executing it, this situation is hard to detect. In order to detect it, is assumed that the gridlets are passed by the consumer in groups with a relation among them, which is normal considering that a job will generate a set of similar gridlets. Then, the price charged for the gridlets of the same job is compared in order to define an acceptance threshold and if one of the prices charged is higher than that threshold, it is considered overpriced. In this case the consumer also gives a bad classification and pays only the amount he considers fair. The bad classification is important because the reputation is inserted in the search. A producer with a lower reputation will have to lower the fee asked to compensate, and eventually will stop being selected to execute the gridlets, which means that will not be able to gain credits to use the system.

On the other hand, the option of not paying gives the consumer the possibility of having some gridlets executed for free by falsely claiming that it was the victim of fraud. In extreme cases this would lead to the appearance of free-riders, nodes that never paid to use the system. In order to prevent this from happening, when the consumer submits a gridlet he has to pay a *deposit*, a value which is always paid to the producer that executed the gridlet. Moreover, after receiving the payment the producer also classifies the consumer. This is important because a consumer with a low reputation has to pay higher deposits. Also, a node is a consumer and producer, so a low reputation as a consumer will make him have a low reputation as a producer and vice versa.

One other issue regarding the consumer is when they submit gridlets and abandon the system or only return after an extremely long period of time. In this case they are not taking advantage of the producer for their benefit, since they do not gain anything; however they are harming the producer seeing as it executed the gridlet but will never get paid or at least not in useful time. Therefore, in order to prevent this from happening, the transactions have a time limit. This means that after the execution has ended the consumer has a limited amount of time to retrieve the result and pay the producer. If that limit is not respected, the result is discarded and the producer paid full price, even if that means the consumer will stay with a negative balance. This mechanism also has the advantage of preventing the results from being stored indefinitely, performing as the garbage collecting of the system.

The last aspect considered was the possibility of a node performing a sibling attack. A sibling attack is when the same user creates several different identities and tries to use them to benefit the main identity. There has already been done much research in how to prevent this type of attacks, namely in reputation system [11], so it this work it is only addressed how to prevent this type of nodes from using the transactions in their benefit. In order for the attacker to use the transaction to make one identity benefit other of his identities, he must be able to choose which nodes participate in the transactions, so that he can pair them. This is only possible if the user manufactures a dummy characteristic that no other node has, ensuring this way that only the desired node is selected. Therefore, in order to prevent this, the brokers have to regulate which characteristics are allowed to be published in the index.

3.4.2 Classes of users

The flexibility to offer different quality-of-service depending on the type of user is an interesting characteristic on a system that is open to the public [16]. In this model, the number of classes, and the different treatment received according to it, is not limited to a predefined number. There is a set of conditions that can be applied and depending on how and which are applied, the number of classes of users may vary. Next we will describe those restrictions.

One of the restrictions is to limit, during the selection of the executor, the access to some parts of the index. In practice this can be done in two ways: by changing the point where the search starts or by limiting when the local search is done. Normally the search starts at the point that is most likely to maximize the user utility, which corresponds to the upper / lower limit of the characteristics of the unit of cost which the user wants to maximize / minimize. But, if instead of starting in that point the search starts in another point distant from the limits, which will correspond to less powerful resources, that class of user is prevented from using the most powerful resources, leaving them free for the users of a better class. This happens because the search is directed and therefore cannot search backwards from the point where it started.

However, this mechanism is very rigid and blocks completely the access to those resources in any situation, even when the system is idle. In order to avoid this, there is another mechanism in which the search in the index starts in the point that is most likely to maximize the consumer utility, but if the user is from a lower class and the occupation of that part of the index is above a determined value, a local search is not performed. This means that if the system is idle, the nodes from every class can access the full resources of the index, but when it starts to be occupied, some parts are blocked from the lower classes, reserving them for the users of the upper classes. Both mechanisms can be implemented with very little changes to the way how the selection of the executor is done and, depending on the limits chosen, define several different classes can be created.

One other aspect that can be changed in the selection of the executor is how the characteristics of the producers are evaluated according to the consumer requirements. The way the evaluation is done is described in section 3.2.1 and the method described is similar to the priority policy of the Partial Utility Algebra [34]. In the article it is describe how using a different policy, which modifies the way that the evaluation is done, can produce different qualities of service in the search. The same can be applied to this model, if the brokers use a different policy to evaluate the entries according to the consumer class, the search will select the executor with a different accuracy and distinct tolerance to failures in meeting the requirements.

Regarding misbehaving nodes, we said that the value paid as a deposit varies depending on the user reputation. This concept can be extended to the classes of users, where the value of the deposit is split into levels and depending on the user class they pay a different amount. For example, the nodes from the class B have to pay a signal between 50 and 100 credits and the users from C pay from 100

to 150 credits. The actual value can then be calculated according to user reputation, time in the system, number of transactions, etc.

3.5 Node dynamics

The population of peer-to-peer systems is normally transient, which means that the nodes are constantly entering and leaving the system. Moreover, in this type of population, unannounced or unexpected departures are very frequent, not only due to the crashes that affect every electronic system, but also because the user may decide to close the application at any time, because he needs the computer to do other activities. Therefore, it is essential that a model intended to be applied on top of a system of that type considers those situations. So, in this section we describe the steps that a node has to perform in order to enter and leave the system, as well as the mechanism that make the model resilient to nodes failures.

3.5.1 Entering and leaving

To enter the system, an ordinary node needs to enter the Chord ring and get the knowledge of how to calculate the predefined keys, so that it is able to contact the brokers, which is essential in this model. It must also login or register in the reputation and credit systems. If the node is only going to use the resources of the system, this is enough. However, if it is going to contribute, it also has to publish its availability in the index. This is a very important aspect, because since the selection of the executor is done based only on the index, if a contributing node is not inserted in the index, it will never be selected to execute a *gridlet*.

To leave the system, a node needs basically to do the opposite of what is done to enter. It simply has to leave the Chord ring, logoff from the reputation and credit system, and if it is registered in the index, delete the entry. However, in the case when the producer is executing a gridlet, in order to avoid the penalties for abandoning the execution, the node should wait until the end of that execution, as well as the execution of the gridlets waiting in the execution queue, and only then leave the system.

Normally the brokers do not enter or leave the system, what happens is that when the node responsible for the predefined key changes, the execution of the broker is transferred to the node which became the new broker. In a transfer most of the information required to be a broker is simply copied from the old node to the new one. The only change that has to be made is in the neighbours, which have to update their pointers to the broker that was transferred. However, despite the simplicity of the operation, it can be a very heavy task, depending on the size of the index and the number of entries.

The entering and leaving of brokers occurs when a node becomes responsible for two or more predefine keys. So, assuming that there is a good dispersion of nodes across the Chord ring, this will only happen when the number of nodes is close to the number of predefined keys, which is a situation that it is not expected to take place often, since it would be an indicator that the system has very few nodes or too large number of predefined keys. For a broker to enter, two steps are required: the

entering node must enter the CAN coordinate space and the broker that gave half of its zone passes the corresponding half of the index. To leave it is the inverse process, in which the leaving node leaves the CAN and copies its part of the index to the broker that became responsible for its zone. In order to maintain the consistency, during this processes the intervening brokers do not realize any other operation.

One particular aspect that also is related to the nodes dynamics is when the execution result is returned while the node is offline. In this case the result is stored in the node that is responsible for the key that corresponds to the ID of the consumer, which becomes the keeper of the result. The reason to select that node to store the result is because this is the node that actually receives the result. Also, when the *consumer* re-enters the system it will become the responsible for that result, which means that it is automatically retrieved. Nevertheless, this mechanism implicates that when a node enters the system it must retrieve the stored results for which it became responsible. And before leaving the system it must pass the results to its successor.

3.5.2 Fault tolerance

In this model, the fault tolerance has to consider two aspects: when a gridlet is in the system and the crashes of the producers or the brokers. In other situation, such as the crash of a consumer, the functioning of the system will not be affected as long as they are properly dealt by the Chord fault tolerance mechanism.

In order to prevent the loss of *gridlets* when they are in the system there has to be a fault tolerance mechanism. This mechanism works in two steps. The first step is from the moment the *gridlet* leaves the *consumer* until it reaches the node that will execute it, and the second works while the *gridlet* is being executed. Due to the possibly high number of nodes by which the *gridlet* passes during the first step it is hard to implement a fault tolerance mechanism, so instead a timeout is used. The *gridlet* has a time limit since the time it is submitted to the system until the selection of the executor occurs, if the time is not respected the *gridlet* is resubmitted. To stop the resubmission of the *gridlet* the executor must send a receipt saying it received the *gridlet*.

While the *gridlet* is being executed, in order to achieve replication, when the *broker* sends the *gridlet* to be executed, it also sends it to another node to be stored has a backup. The *broker* will monitor to check if the executor crashes, if it detects that the executor node failed it signals the backup node to start the execution. To stop the monitoring, the node signals the *broker* that it has finished the execution of the gridlet.

Since the execution of the gridlets is already treated, the crash of a producer leaves only two problems: the entry of the index, which takes up space, and the loss of the results being stored. The detection of an entry that corresponds to a producer that crashed is done in two ways: when the *broker* tries to send it a *gridlet* to be executed and the node does not answer; and when the lease associated to the entry expires and it is not renewed. In either case the entry is removed from the index, which will prevent dummies entries from occupying space in the index. The second mechanism

forces the *producers* to be continuously renewing is entry, but will prevent a node from being excluded during a long period in the case of being wrongly removed, which can happen due to network failures (and as it was already said a *producer* not registered cannot contribute). On the other hand, the fault tolerance of results being stored can be achieved by keeping one or more replicas on the Chord predecessors.

The fault tolerance of the brokers is necessary to ensure that the index information and the fault tolerance mechanism of the gridlets are never lost. To guarantee that, we use a passive replication system in which the predecessors of the acting broker store a replica of the index and the information about the backups of the executions.

3.5.3 Broker selection

The *brokers* are a key player of the model and can be a bottleneck that could cause the collapse of the system if they do not have the resources necessary to perform their tasks efficiently. Besides, one of the advantages of a hierarchical approach is to put the more powerful nodes doing most of the work. So, instead of the selection of the *brokers* being random, as it happens when the decision of being broker or not is determined by the position in the Chord ring, they are selected by a *broker* already in function.

Since all the producers and their characteristics are registered in the index, it is only natural that the selection of the next broker is done using that information. Besides, since the brokers themselves are not registered in the index, there is no risk of choosing the same node twice. So, in order to select the node that will be promoted to broker, the node that is already a broker sends a special search message that returns the entry that it is best suitable for the role. The search can be done by simply selecting the most powerful node or it can also take into consideration other aspects, such as the reputation or the time connected. The selected node is then notified and does the process described in section 3.5.1 required to become a broker.

In order to use this mechanism without losing the advantages of having the *brokers* in pre-defined keys, it is necessary to create a level of redirection. Instead of the *broker* being in the predefined key, there is an ordinary node, called the redirector, which knows the location of the broker that was supposed to be in that position. Then, when that node receives a message sent to the predefined key, which means that was intended to the broker, it forwards to the actual broker. However, for this mechanism to work no node can have ID one of the predefined keys. Subverting this redirection mechanism is hard, since the selection of the redirector is made randomly and because the consumer can choose to use another redirector. Moreover, if the selection of the brokers takes into consideration the time connected, it will reduce considerably the frequency of the switches of brokers, which implies that there will be less transfers of the index information, a very resource consuming activity.

To achieve fault tolerance with this mechanism it is necessary to guarantee that the location of the broker is replicated. That backup can be done in one or more successors of the Chord, since those are the nodes most likely to become the next redirector. The fault tolerance of the broker is done as

described in section 3.5.2, the only difference is that the passive replication is done on the node that would eventually replace it.

3.6 Summary

In this chapter we presented an economic model designed to manage the resources of a peer-to-peer cycle-sharing system. In our system the users make their computational resources available to execute gridlets, small and independent work units, from other users. It is the responsibility of the model that we propose to, in a decentralized manner, map each gridlet to the resource where it will be executed.

In the model the nodes can be classified as producer, if they are contributing with resources, or as consumer, if they are consuming the resources of the system. It is also used a hierarchical approach with two classes of nodes, brokers (similar to super peers) and ordinary nodes. The brokers maintain a distributed index, called the market square, where the producers advertise the resources that they have available. Then, the brokers use the market square to select the executor of a gridlet, i.e. the node that will execute the gridlet. In order to distribute the market square across all the brokers, while still maintaining the ability to search through it efficiently, the index is created over a CAN coordinate space.

The basis of our model is the transaction, where the consumer pays the producer to have its gridlets executed on the resources that the producer made available. The payments are made using credits, a currency of a virtual money system, and the execution of each gridlet is considered a different transaction. A transaction consists in 5 steps: the consumer sends a gridlet to a broker (1), together the brokers decided which producer will execute the gridlet (2), the gridlet is sent to the producer which executes it (3), the result of the execution is returned to the consumer (4) and finally the consumer pays the producer for the execution and both classify the transaction (5).

The selection of the producer that executes the gridlet takes into consideration a set of requirements and preferences that are specified by the consumer. This specification also includes the price that he will have to pay. However, since it is difficult to determine beforehand how many resources an execution will consume, the producer does not define how much an execution will cost, instead it defines a fee which is multiplied by the resources consumed to determine the total cost of the execution. In order to encourage the contribution in times of more demand and the consumption in times of greater supply, a variable price policy is proposed that lowers or raises the fee, according to the variations in the demand and supply.

In economic transactions, there is always the risk that one of the parts might not behave properly and try to take advantage of the other. To mitigate that risk a reputation system is used and in the end of a transaction, the consumer and producer classify each other. This way, the nodes that misbehave can be identified and isolated from the system. Also, due to the heterogeneous nature of the population of

a peer-to-peer system, in our model we presented mechanisms that provide different quality of service based on the user class.

4 Software Architecture and Implementation

The Gridlet Economics model consists in three main roles (consumer, producer and broker) that interact with each other but are fairly independent. Therefore, its architecture and implementation is decomposed in modules that follow the same separation: the consumer module, the producer module and the broker module. The consumer module is responsible for inserting the gridlets into the system, receiving the results of its execution, paying and classifying the transaction. The producer module tasks are to publish its resources in the index, execute the gridlets and also classify the transaction. The classification of the transaction is implemented in both the consumer and the producer modules because depending on the role that is classifying the transaction, the criteria and rules used are different. The broker module creates, maintains and performs searches over the market square and provides the market analysis service.

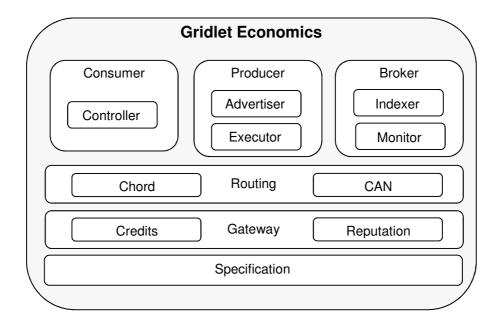


Figure 5 - Gridlets Economics software architecture

In addition to the three main modules, there are also three more modules that implement the logic that is horizontal to the model: the routing module, the gateway module and the specification module. The routing module implements the Chord and CAN routing mechanisms that are used to organize the nodes and allow them to communicate efficiently. The gateway module provides the mechanisms for the main modules to use the credit and reputation systems, those systems implementation is considered to be outside of the scope of the Gridlet Economics, and these modules are intended to simply provide an interface to those systems. Nevertheless, for simulation proposes we implemented a simplified version of those systems. The specification module provides the stubs used to create,

read and evaluate the specifications that represent the consumer utility and the producer characteristics. Figure 5 shows the overall software architecture of the Gridlet Economics model divided into modules and sub-modules.

To simulate and evaluate the model behaviour, it was implemented in Java using PeerSim, a peer-to-peer simulator. In our implementation each module and sub-module corresponds to a Java package and sub-package. In this section we describe the functionalities and responsibilities of each module and how they were implemented. However, due to the large number of classes and methods, only the most important classes and main method are presented.

4.1 Consumer

The consumer module is used when the user wants to consume the resources of the system. Therefore its main task is to provide an interface that allows the user, or the gridlet providing layer, to use the resources of the system. This module is also responsible for getting the utility from the user and attaching it into the gridlet.

Inside the consumer module there is a controller sub-module, which contains the logic of managing the submission of jobs into the system. It is this sub-module that sends the gridlet to a broker to be executed in the system, and afterwards receives the result of its execution. It also interacts with the gateway sub-modules (reputation and payment) to classify and pay the producer in the end of the execution. This means that it is also this sub-module that contains the logic to detect misbehaving producers. The last aspect of this sub-module is the fault tolerance, since this sub-module controls the execution of the gridlet, it is also the responsible for its resubmission when the search fails, times out or the execution fails.

Implementation details

Figure 6 shows a diagram with the classes of the consumer package and controller sub-package. The consumer module has one main class, the ConsumerProtocol, with a method (submitJob) that receives a job and passes it to the controller to be submitted into the system. For simulation proposes we also implemented the methods (generateJobs, generateGridlet, generateRequirements) that generate the Jobs, Gridlets and respective requirements. The UtilityGenerator class helps in this task by simulating the production of different requirements based on the user preferences.

The ControllerProtocol class also provides the method for submitting jobs, which invokes the submitGridlet for each gridlet of the job. The submitGridlet method creates the invoice and sends the gridlet into a broker. It also starts the timer that resubmits the gridlet if the execution receipt is not received. Since the same node might submit several jobs at the same time, the ControllerProtocol class stores a collection of Job's, each with a collection of JobEntry. The JobEntry stores the Gridlet, the Result (class that represents the execution result) and the cost of the execution. In the end of the execution, the controller receives the result trough the appropriate method, and can either save or

resubmit the gridlet, in the case of a failed execution or search. When all the results are received the job is closed and the mechanism for detecting overpricing is executed, which marks the JobEntry that correspond to overpriced execution. Then, depending on the result, the respective payments and classification are made to the producers.

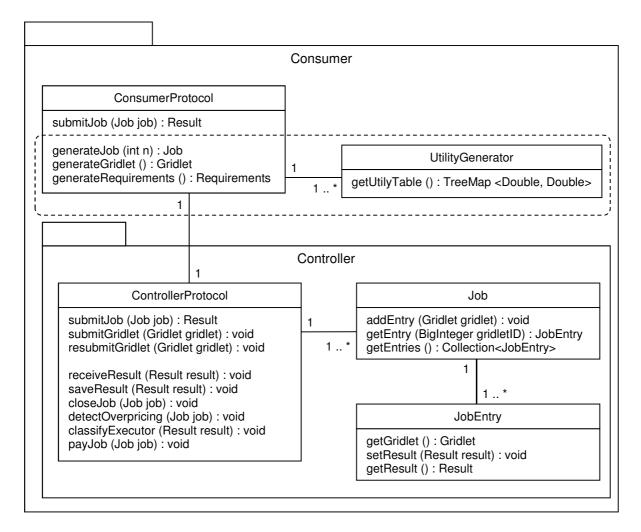


Figure 6 – Diagram of the consumer module implementation

4.2 Producer

The producer module is used when the user wants to contribute with resources to the system, therefore its main responsibility is to request and save the configuration of how that contribution is made. The configuration consists in the initial fee, the characteristics of the physical machine (memory, bandwidth, etc), which must include all the characteristics of the unit of cost, and the programs installed or that the user allows to be used. If the variable price policy is used, it also includes the frequency in which the system occupation is sampled and the step used to update the price. The producer module is also responsible for classifying the consumer at the end of the transactions and storing the result of an execution temporarily, when the consumer that submitted the gridlet is not available to receive it.

The advertiser sub-module is responsible for advertising the node availability to execute gridlets. To do so, it registers itself in the market square by sending a registration message to a broker with its chord ID and characteristics, which correspond to the configuration stored on the producer module. While it is registered in the market square, this sub-module is responsible for renewing the lease associated to this entry. If the variable price policy is used, the advertiser sub-module also analyses the market status using the market analysis service provided by the brokers, and decides if it should change or not the fee that is being asked, then it sends the corresponding update message to a broker.

The executor sub-module is responsible for the execution of the gridlets received from the other users of the system. It prepares the data required for the execution, invokes the execution command and creates a message with the result that is sent to the node that submitted the gridlet. During execution, this sub-module monitors the resources used and in the end sends the bill to the consumer, using the appropriate service of the credit system.

Implementation details

In Figure 7 is presented the diagram of the Producer module implementation which consists in the Producer package with the sub-packages Advertiser and Executor. The producer package main class is the ProducerProtocol, that stores in a central place the nodes' characteristics and brokerID that stores the node index entry, information that is used by the executor and advertiser. When an invoice is paid by the consumer, the payment system calls the endTransaction method, which classifies the consumer and closes the invoice. If the producer is not present in the system, it completes all the pending transactions when it re-enters the system. The ResultKeeper class stores the result of an execution temporarily for a consumer and updates the invoice with the amount and time that the result was stored.

The AdvertiserProtocol class uses the publishAvailability method to send a message to the broker with its characteristics and implements a timer to control the index entry lease renewal. With the variable price policy the updatePrice method is invoked to calculate the new fee that the producer will ask and then it is used the updateAvailability method to send the corresponding message to the broker.

The ExecutorProtocol class receives the gridlets to be executed through the method executeGridlet, in which the brokerID corresponds to the ID of the broker that is monitoring the gridlet execution. The node stores the Gridlet waiting to be executed in a sorted list of QueueEntry, where the first in is the first out (FIFO). The backups are also stored in this list, this way they also maintain the execution order. However, they are not selected until they are activated through the executeBackup method. When the execution of a gridlet is completed, the class uses the calculatePrice method to calculate how much it will cost, updates the invoice and sends the result to the consumer. Also, it notifies the broker that is monitoring the execution and the broker that stores its index entry.

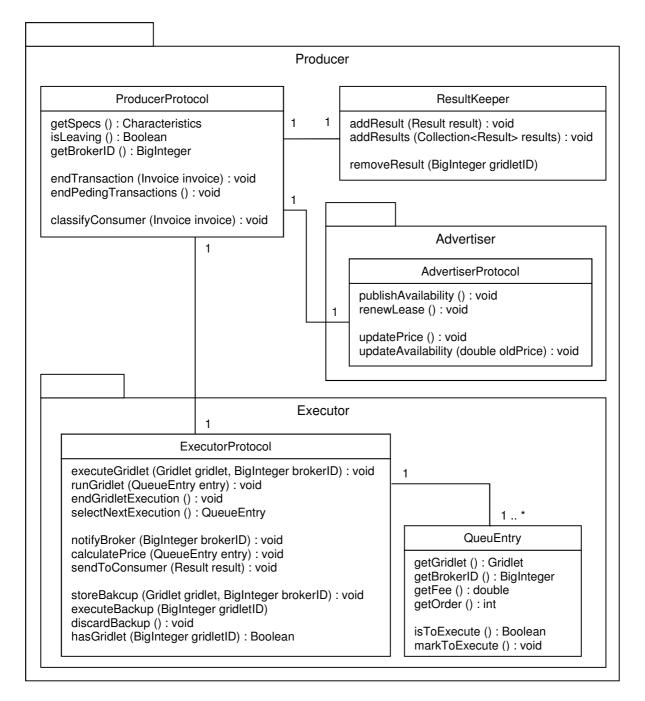


Figure 7 - Diagram of the producer module implementation

4.3 Brokers

The broker module main functionalities are to maintain the market square, a distributed index that is used to distribute the gridlets across the available resources, and monitor the gridlets while they are being executed by the producer. This module also provides the market analysis service used by the consumer and producers to check the status of the system and implements the logic that determines whether the node should be a broker. Or in case the broker selection is being used, if it should be a redirector. Moreover, it coordinates with the CAN module and the broker module of the other nodes to implement the protocol necessary to traverse requests throughout the distributed index.

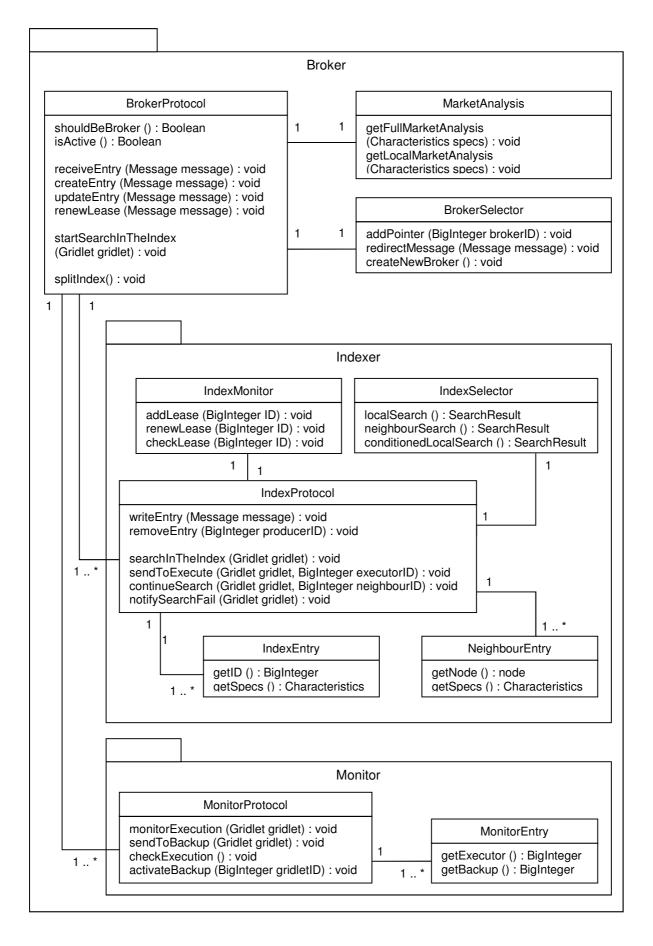


Figure 8 - Diagram of the broker module implementation

The index sub-module implements the distributed index which has an entry for each producer that is available to execute gridlets. Each entry stores the produced Chord ID, its characteristics and a lease with the expiration date. In order to control the expiration time of the entries, the sub-module implements a scheduler that periodically checks if the lease of the entry has expired and, if so, deletes it. The index sub-module also stores in a separate structure an entry for each of its neighbours in the CAN coordinate space. These entries have a pointer to the neighbour and the estimation of the values that are stored in the part of the index that belongs to that neighbour, which is necessary to perform the neighbour search. In our implementation it is used the average value of the entries in that part of the index. These entries never expire and are also updated periodically by the scheduler. The index sub-module is also responsible for the logic of the search in the index, which uses the specification module to calculate the utility of the entries in the index and the neighbour entries.

The monitoring sub-module is responsible for the fault tolerance mechanism during the execution of a gridlet. This sub-module stores the information about the node that is executing the gridlet and where the backups are stored. It periodically pings the node that is executing the gridlet and if it detects that it failed instructs one of the backups to start the execution.

Implementation details

The Broker module is implemented in the Broker package that contains the Indexer and Monitor subpackage, as shown in Figure 8. The main class of the package, the BrokerProtocol, determines if the node should be a broker and, if so, calls the methods of the CAN module to enter the CAN coordinate space and the method splitIndex to receive the part of the distributed index for which it is responsible. Also, this class receives the messages sent by the controller to execute a gridlet and the advertiser to create/update an entry, then it uses the CAN routing mechanism to route them to the appropriate broker and only afterwards passes them to the respective indexer. The MarketAnalysis class provides the method for a local market analysis and full market analysis, the last requires the class to know who are the neighbours in the CAN coordinate space. The BrokerSelector class implements the logic of the broker selection mechanism.

In our implementation, the IndexProtocol class implements the distributed index through a sorted map that stores the IndexEntry order by the fee. This allowed a faster filtering of the entries considered for the search when is defined a limit for the fee. Nevertheless, other implementations can be used. The class also stores a collection of NeighbourEntry with the neighbour node and its characteristics. Due to the relatively small number of neighbours and the high number of interactions, the brokers communicate directly with their neighbours without using the DHT. In the Indexer package there are two more classes: the IndexMonitor class, that monitors the leases associated with the index entries; and the IndexSelector class, that implements the search in the index algorithm described in section 3.2.2. The conditionLocalSearch is used with the mechanism that offers different quality of service depending on the user class.

The Monitor package contains the MonitorProtocol class which monitors the gridlets execution. For that propose, it stores a collection of MonitorEntry, each one with the ID of the node that is executing the gridlet, the IDs of the nodes having a backup, and when the execution started. It also implements a timer that periodically invokes the method that checks the execution of the gridlets.

4.4 Routing

The Routing module implements the Chord and CAN distributed hash tables that are used in the Gridlet Economic model to organize the nodes and provide an efficient communication mechanism. This chapter only provides a brief description of the features implemented, in order to get a complete description of its details we refer to the Chord [36] and CAN [29] papers.

The Chord is the main routing mechanism of the system, it is used to organize all the nodes and most communications. This sub-module implements all the methods required for the creation of the Chord ring and the operations required to maintain it, such as entering, leaving and fault tolerance. The sub-module also provides a unique ID that is used to identify the node and a mechanism to traverse through the ring, more specifically the methods to find the node responsible for a specific key or to send a message to it.

The CAN sub-module provides the implementation of the DHT that it is used by the brokers to distribute the market square. The coordinate space implemented by this sub-module is non-circular, which means that it is not possible to travel from the upper limit to the lower limit and that its dimensions have the same upper and lower limit of the characteristics of the unit of cost to which they correspond. The sub-module supplies all the methods necessary to create and maintain the coordinate space and provide information about it, such as, who are the neighbours of a node, and which sub-space the broker is responsible for.

Implementation details

In figure 9 are presented both the Chord and CAN packages with the respective classes, with the API that they must provide to allow the model to operate. The Chord protocol is mainly used for the node organization, therefore it is only required that it provides the ID to uniquely identify the node (getID) and a method (findSucessor) to efficiently locate it. Additionally, a method to send a message to that node can be used.

The CAN protocol is used by the brokers to create a distributed index over its coordinate space. In order to be able to send messages and perform searches through the index the CAN must provide the methods to find a zone to which a given coordinate belongs to (findZone and belongsToZone). It is also necessary an auxiliary function that converts the Characteristics used to represent the specification of the nodes into a set of coordinates (createCoordinate), this method does not have to be provided by the CAN. To allow the brokers' operations, the CAN protocol also has to make available the methods to get the zone limits and the neighbours of that zone.

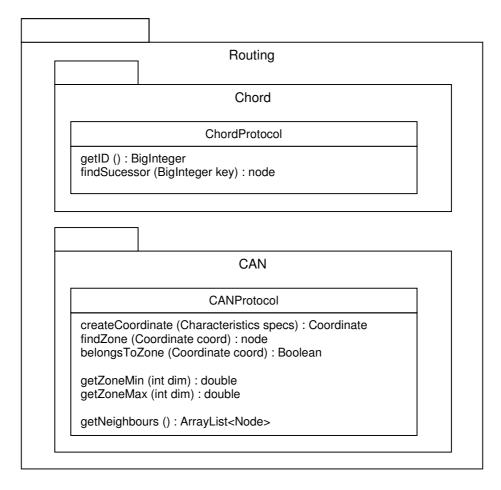


Figure 9 - Diagram of the routing module implementation

4.5 Gateway

The Gateway module makes the bridge between the Gridlet Economics and two systems (credits and reputation), whose implementation was considered to be outside of the scope of this work. Nevertheless, due to its importance to the model, in the architecture there are two sub-modules, one for each, reserved for these systems. The sub-modules can either contain the full implementation of the system or just a stub that acts as gateway between the model and the system.

The credits sub-module is responsible for the storage and management of the credits that each user has. For the model to work, it is required that the credit system has the concept of a transaction, which is started by the creation of an invoice to which the values charged are added, and that in the end it is paid. The credit system must also provide an interface to check the amount of money of each node and the average cost paid in the transactions, a value which is used to calculate the deposits.

The reputation sub-module manages the reputation of the nodes in the system, this means that it stores and calculates the reputation value of each node. The sub-module must provide an interface to verify one user reputation and give him a classification of its behaviour in a transaction. It is also expected that this system is resilient to Sybil attacks, and values more highly the most recent classification, in order to prevent a node from profiting from gaining and milking the reputation.

Moreover, if the user classes are used, it is this sub-module that identifies and manages the users from the different classes.

Implementation details

Figure 10 shows the Gateway package with the classes necessary to implement the basic functionalities of those systems. In this implementation both the Reputation and Payment sub-package implements the method to verify if the node already has an Account and if it does not have to create one. The information about the Accounts of each user is stored in a collection of entries that belong to the Protocol class.

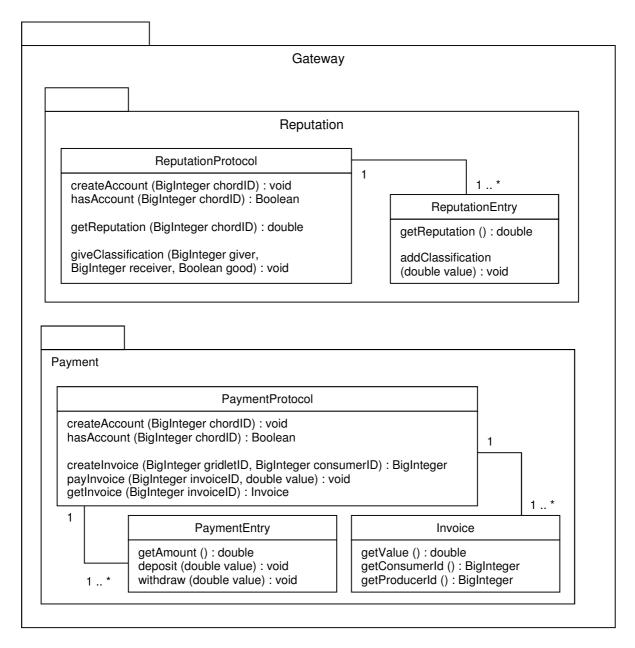


Figure 10 - Diagram of the gateway module implementation

In the reputation module the consumers and producers classify each other using the method giveClassification, which receives as parameters the Chord ID of the node that is giving the classification, as well as the ID of the node that is receiving it. The ID of the giver node is necessary because its reputation and the number of classifications that it has received influence the importance that is given to its classification.

The Payment package also implements the Invoice class which represents the concept of a transaction. The transaction starts when the consumer creates the invoice, then during the transaction the brokers and producer get the invoice with the appropriate method and attach to it their ID and value charged for their services. In the end, the consumer pays the invoice and the PaymentProtocol class makes the respective withdraw and deposits.

4.6 Specification

The Specification module provides the methods necessary to use the mechanism described in section 3.1.2 to represent the producer characteristics and the consumer requirements for the gridlet execution. This module also evaluates the utility of a set of characteristics according to the requirements defined.

The characteristics and requirements representation is done in two different forms, the XML representation and an internal representation in programming language, e.g. Java. The XML representation which is used in communications is describe and exemplified in the section 3.1.2. The internal representation of the characteristics of the producer consists in a table that maps the resource tag to its value. The internal representation of consumer requirements is more complex and consists in the maximum or minimum values that must be satisfied, the partial utility of each resource, its weight and how the partial utility is combined to calculate the utility of a set of characteristics. The maximum or minimum values and weight are each represented with a table that maps the resources tag to the value that must be satisfied. The partial utility consists in a table that maps resource tags to a sorted list that has the minimum values that must be fulfilled to the utility that it represents. How to combine the partial utility is represented in a tree structured where the leaf nodes are the resources tag, and the node intermediate nodes have the operator that is used to combine the utility of the child nodes. The module also provides the methods to convert the XML to the internal representation and from the internal to XML representation. And make available the process to evaluate the utility of the nodes according to a set of requirements.

Implementation details

Figure 11 shows the classes implemented in the Specification package. The characteristics and requirements are implemented by the classes with the respective name. The XMLStub class provides the method to convert those classes into XML documents and vice-versa. The Operators classes represent how the resources are combined. Both classes implement the Operator interface and the

Operatornode has pointers to two other operators, therefore they can be combined in a binary tree structure.

The evaluation of the characteristics is made by the Evaluater class, which is constructed using a requirement. It consists in three steps: first, it is verified if the characteristics all fulfil the minimum and maximum requirements specified. Then, the utility SortedMap is applied to resource tags available to calculate the partial utility of that resource and multiplied by its weight. For a resource that is not specified the partial result is 0. The last step is to calculate the utility by combining the partial utility using the operators. This is done by recursively evaluating the OperatorNodes until the OperatorLeaf are reached, and then combining them accordingly to the logical operator of the node. If the operators are not specified, by default is used the *and* logical operator.

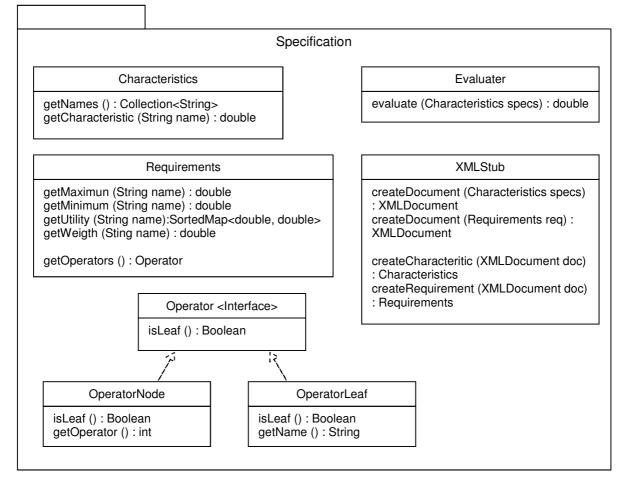


Figure 11 - Diagram of the specification module implementation

5 Simulation and Evaluation

In this section, we describe the evaluation made on the model to assess its capability to manage the resources of a peer-to-peer cycle-sharing system, while providing incentives to contribution and dealing with a heterogeneous population. In order to execute the evaluation we implemented the model in Java using a peer-to-peer simulator, PeerSim. The general characteristics of this environment are described in section 5.1.

The evaluation is divided into four main groups: resource management, credit system, reputation system and model scalability. The first group (section 5.2) evaluates if the model is able to distribute work effectively across the available resources, operate in the presence of faults and how well the user utility is fulfilled. In the credit system group (section 5.3), we test if the economic model is viable and measure the benefits of the variable price policy. In the reputation system group (section 5.4) we evaluate the ability of the model to isolate misbehaving nodes and provide different quality of service depending on the user class. In the final group (section 5.5) we test if the model is able to scale while maintaining its ability to distribute work effectively across the available resources.

5.1 Simulation details

The model was implemented on Java using the PeerSim, a peer-to-peer simulator, and since this simulator is not distributed, all the executions were made in a single machine. In the PeerSim it was used the event driven simulation where the nodes communicate using events. In table 2 are presented the general characteristics that define the simulation environment, which are common to all the tests scenarios.

Characteristics	Value	
Nodes	100.000	
Chord ID	90 bits	
Broker Predefined set	Multiples of 10 ²⁵	
Brokers	123	
Initial credits	5.000	
Job size	20 Gridlets	

Table 2 - General characteristics of the simulation environment

The simulation environment consists of 100.000 nodes, from which 123 brokers are brokers. The unit of cost consists in the fee and five physical characteristics: CPU speed, number of cores, memory size, upload and download bandwidth. The units and limits of each characteristic are showed in Table 3. Two other characteristics are also taken into account, the occupation and reputation.

The nodes of the system have different characteristics, which match and are limited by the characteristics of the unit of cost. Those characteristics or criteria are generated randomly and follow a normal distribution, with the restriction that if one of the characteristics is high, then all of them are high. This is done because normally if a computer has a fast processor it also has a lot of memory space.

In the beginning of all simulations, all the nodes start with 5 000 credits. This is done so that they can pay for the jobs that they are assigned to submit into the system, and avoid the long initial bootstrap time required if the credits were solely spread through transactions. Each job consists of 20 Gridlets and is submitted into the system by a consumer selected randomly. All the Gridlets have the same size and the duration and cost of its execution is calculated in function of the executor characteristics, which means that the higher the value of the characteristics the less time the execution will take, and the more it will cost. The time unit used to monitor the time is the tick, which is marked by PeerSim.

Name	Unit	Minimum	Maximum
Fee	credit	1	100
CPU speed	MHz	1000	5000
n. of cores	-	1	8
memory size	MB	500	8000
upload	MB/s	1	100
download	MB/s	1	100

Table 3 - Characteristics of the unit of cost

5.2 Resource management

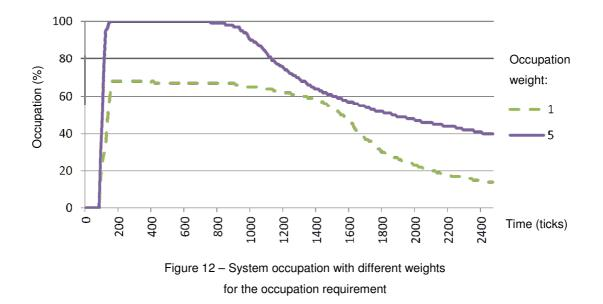
The main propose of this model is to manage the resources of a peer-to-peer cycle-sharing system, so in this section, we tested if it is able to distribute the jobs effectively across the resources available. Next, since in peer-to-peer systems the populations are often transient and leave suddenly, either by decision of the user or due to crash, it was evaluated the impact that churn has on the system ability to execute jobs. The last aspect analyzed was how well the model is able to satisfy the user utility.

5.2.1 Job Distribution

On important feature of a resource management mechanism is the ability to distribute jobs across all the available resources, thus achieving a full occupation. The main aspect that affects the ability of the model to occupy all the resources of the system is the weight that is given to the occupation characteristic, since it is what determines the priority of the idle producers. So, it was tested how the system reacted to different weights to the occupation, while being flooded with a number of gridlets that exceeds its overall capacity.

In this test we made 2 executions, with the weight given to the occupation of 1 and 5, where 400.000 gridlets were quickly inserted into the system, which is four times the system overall capability.

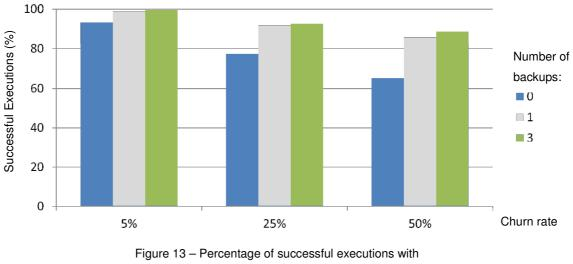
Figure 12 shows the percentage of nodes occupied of the system over time. In the execution where the weight given to the occupation was of 1, the same weight and therefore priority as the other characteristics, the model was only able to occupy 67% of the nodes. However, with the occupation weight of 5, which corresponds to the weight of the other characteristics combined, the model was able to fully occupy system. So, we can conclude that, as long as the users give a high priority to the less occupied nodes in the preferences that they specify as consumers, the system is able to distribute the load evenly across all the resources available.



5.2.2 Fault tolerance

The populations of peer-to-peer systems are often transient and leave suddenly, either by decision of the user or due to crash. So, it is important to measure the impact that those departures have on the ability of the model to execute the gridlets. Since the actual execution of the gridlet by the producer is the step that takes the longest and has a greater impact when it is dropped, in this test we only considered nodes faults during that step. In this test it was evaluated how many gridlets the system was able to execute with different levels of churn and how the backups mitigated that situation.

Figure 13 shows the result of 9 executions with different churn rate and number of backups. The churn rate corresponds to the percentage of nodes that leave the system during the time that it takes on average to execute a gridlets and the number of backups corresponds to the number of producers to which the broker sends a copy of the gridlet. As it can be observed, with a churn rate of 5% and without the use of backups about 10% of the executions fail, however this impact is almost completely mitigated by the use of backups. Nevertheless, with a churn rate of 50%, which is a very demanding scenario, the results are more substantial: without the use of backups, only 65% of the gridlets are executed successfully, a value that rises over 80% with the use of a single backup and almost reaches 90% with 3 backups.



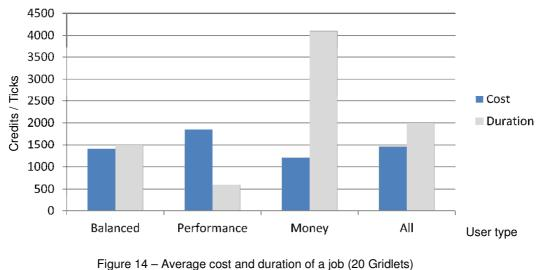
different levels of churn rate

5.2.3 User utility

Another important feature of a resource management mechanism is the ability to select the most appropriate resources to execute the job depending of its requirements and preferences, which in this model are represented by the user utility. So, in order to test the ability of the model to satisfy the user utility, three types of users were created:

- **Balanced:** this type of user aims to achieve the best balance between the price paid and the execution time, therefore it uses the same weight to the fee asked, as to the remaining characteristics.
- **Performance:** this type of user wishes to achieve the fastest execution time possible, regardless of the fee asked, and thus gives double the weight to the other characteristics than to the fee.
- **Money:** this type of user is the opposite of the performance, it wants to achieve the cheapest execution possible regardless of the execution time. Therefore the weight of the fee is the double of the other characteristics.

Figure 14 shows the average price paid and execution time for the three types of users. As it can be observed, the type of users interested in having their jobs executed in the shortest amount of time possible, achieving an execution time three times faster than the time it takes for the balanced users. On the other hand the users which want to save credits pay almost less twenty percent than the balanced ones, however that comes with an execution time two and half times slower. This demonstrates that the model selects different types of resources according to the users' preferences and fulfilling their specific utility.



execution with different user requirements

5.3 Credit system

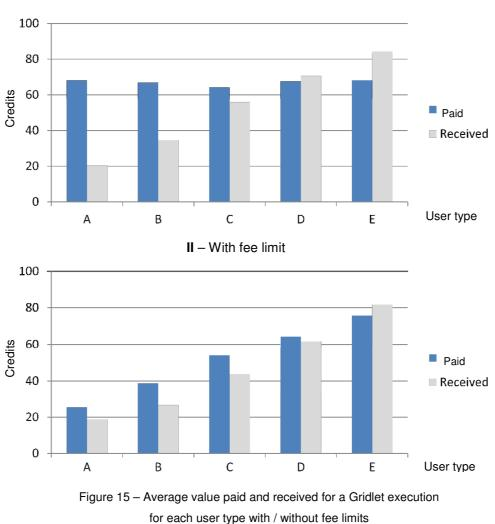
The model proposed is an economic model, therefore one of its most important components is the credit system. In this section we test the economic viability of the model by seeing if there was a balance between the amount paid by a user as a consumer and received as producer. Also we analyze the ability of the variable price to provide incentives to the contribution in times of greater demand, and its impacts on the overall system effectiveness.

5.3.1 Economic viability

In order for the economic model to be viable the amount of credits paid by a user to execute a gridlet in the system, as a consumer, must be similar to the amount received for each gridlet execution as a producer. If this balanced is not achieved the economic model is not viable because some users will not be able to gather enough credits to be able to use the system in an acceptable amount of time and as result will leave the system.

Figure 15 compares the average amount of credits received and paid by the users during two executions. In the first execution (I) the consumer imposes no limit to the fee charged, but in the second execution (II) the users impose the limit that the fee charged by the producer selected to execute the gridlet cannot be 10 credits higher than what they charge as a producer. The users are divided into classes where A corresponds to the least powerful nodes and E to the most powerful ones. As it can be seen, in the first execution the value paid is not always proportional to the value received and the users from the classes A and B have to, respectively, contribute 3 and 2 times more to be able to use system. This might prevent them from using the system and feel cheated, since the contribution is not proportional to the benefit. However, in the second execution the amount paid and

received by the execution of a gridlet is proportional in every class, thus achieving the balance that makes the system viable.

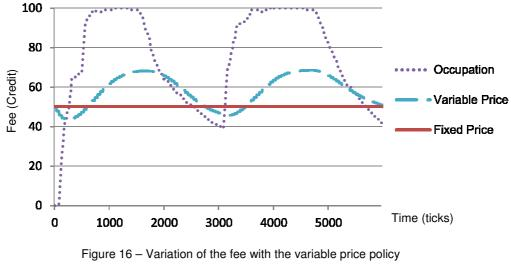


I – Without fee limit

5.3.2 Variable price policy

The variable price policy is better than the fixed price, because it changes the fee asked by the producer according to the variations of the demand and supply, in order provide incentives to contribution in times of greater demand and usage in times of greater supply.

In order to test it, the producers were divided into two categories, using the fixed price policy and the variable price policy. Then, we monitored the evolution of the average fee asked, depending on the occupations of the system, which is the best indicator of the relation between the demand and supply. Since we consider that the variations in the demand are cyclical (as to simulate a daily periodicity), we present the results of the extent of two cycles (of 3000 ticks each) where the system was flooded with gridlets to be executed.



depending on the occupation

As it can be seen in Figure 16, the initial fee asked by all the producers is of 50. However, while the fee of the producers with the fixed price policy remains steady, the fee asked by the producers using the variable price policy follows the trends of the occupation/utilization of the system. First, it lowers a little because when simulation starts because the system is empty, but then the average fee is raised while the system is heavily loaded and lowered when it starts to have many nodes available, meaning that the offer is higher than the demand. In the end, the producers using the variable priced policy received on average 59 credits for each execution, almost 10% more than the ones using the fixed price.

This shows that resource management with our economic model is able to adapt to fluctuations in supply and demand. And that the variable price policy provides incentives to contribution, because in greater demand, a premium is awarded to suppliers; with greater supply, an equivalent refund is awarded to consumers.

On another test, it was measured the impact that the variable price policy has on the overall effectiveness of the system. So, we made two executions where the consumers used the fee limitation described in section 5.3.1, using as reference the initial fee asked, and imposed a maximum queue size of 5. In the first execution (I), the producers used a fixed price and in the second execution (II), the variable price policy. Table 4 shows the results measured at the end of each execution for the entire system and for the 10% of the more powerful nodes.

In the first execution, only 74% of the gridlets submitted into the system were executed and the top 10% more powerful nodes just executed 3%; this happens because the fee limitation prevents the selection of these nodes to execute the jobs from the less powerful nodes, which ask a lower fee. However, with the variable price policy, when the nodes are idle they lower their fee, which makes them eligible to execute the gridlets from the nodes less powerful. This can be seen in the second execution, where the more powerful nodes executed 14% of the gridlets submitted into the system. Moreover, the total number of gridlets executed increased to 90%. This is a great benefit because, not

only more gridlets were successfully executed, they were executed faster by more powerful nodes, thus increasing the users satisfaction. Also, although the average fee paid to execute each gridlet was lower, the total amount of credits traded was higher, mainly by the top 10 more powerful nodes which received 4 times more credits. So, we can conclude that the variable price policy improves the flexibility, fairness and overall performance of the system.

	Execution I		Execution II	
Metric	Total	Top 10%	Total	Top 10%
Gridlets Executed	551.376 (74%)	19.910 (3%)	674.073 (90%)	107.440 (14%)
Gridlets Dropped	198.624 (26%)	-	75.927 (10%)	-
Average Fee Paid	43,24	87,54	39,83	67,15
Total traded	23.841.498	1.742.921	26.848.327	7.214.596

Table 4 – System effectiveness with and without variable price policy

5.4 Reputation System

In this model, the reputation system is used to identify and differentiate the nodes, either based on their behaviour or class. In this section we tested the ability of the reputation system to isolate the misbehaving nodes, and thus preventing them from taking benefit from such actions. Also, we measured the effectiveness of the mechanism that provides different quality of services to different classes of users.

5.4.1 Misbehaving nodes

In the model the nodes use the reputation system to classify the transactions in order for the system to be able to detect and isolate the misbehaving nodes. The classification of the transactions is made automatically by the nodes and we propose a mechanism that tries to detect producers that overprice.

In order to evaluate the effectiveness of the reputation system and classification mechanism we made a test where 1% of the producers (1000 nodes) committed fraud, 1% practiced overpricing asking 100% more than what the execution had cost, and 1% practiced overpricing asking 50% more. The percentage of misbehaving nodes is rather small because the mechanism that detects overpricing relies on the assumption that most users are well behaved. In this test, it was used as threshold twice the standard deviation, and it was given the same weight to the reputation as to the other characteristics combined.

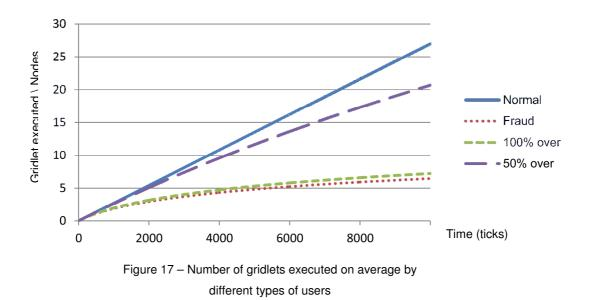


Figure 17 shows the average number of gridlets executed by a node of each type over a period of 10000 ticks, and Table 5 shows the number of misbehaving cases detected during the test. As it can be seen on the graphic, initially all the producers received gridlets to execute. However, after a short period of time the nodes that commit fraud and 100% overpricing stop receiving gridlets; this happens because both cases have a detection rate close to 100% and therefore get a low reputation very fast, which makes them ineligible to be producers.

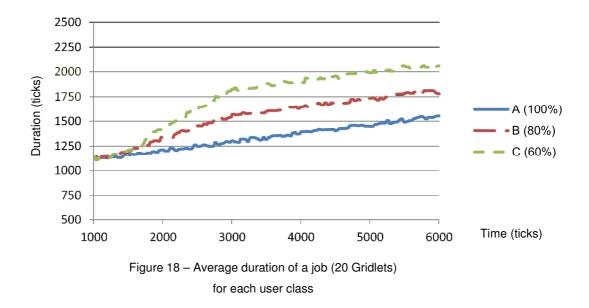
On the other hand, the producers that do 50% overpricing continue to receive gridlets, this happens because the detection mechanism is only able to detect the situation half the times, and on the other half, they receive a good classification, which counter balances with the bad classification that they receive when are detected; therefore they maintain an average reputation. Nevertheless, the false detection rate was of only 0,6%, so the well behave nodes always receive a good classification which raises their reputation and on the long-term makes them receive more gridlets, as it can already be seen in Figure 17. So, we can conclude that the detection mechanism and reputation system are able to isolate or penalize, depending on the severity, the nodes that misbehave, thus mitigating their impact on the system.

	50% Overpricing	100% Overpricing	Fraud
Detected	10.592 (49%)	6.053 (97%)	5.734 (100%)
Undetected	11.153 (51%)	160 (3%)	0 (0%)

Table 5 - Number of misbehave cases detected

5.4.2 User classes

The model proposed offer methods to provide different qualities of service depending on user classes, which is registered in the reputation system. In this section, we present the test made to the method that blocks the access of the nodes from lower classes when the system reaches a certain occupation.



In this test we divided the nodes into 3 classes, A, B and C. When the system had an occupation below 70%, the users from all the classes had access to the full system. When the occupation was over 70%, the users from class A continued to have access to the full system, the users from class B only had access to the bottom 80% of the index and the ones from class C to the bottom 60%. The bottom 80% of the index corresponds to the lower segment of the characteristics that the user wants to maximizes (ex: CPU speed between 1.000 and 4.200) and to the higher segment of the ones that should be minimized (ex: fee between 100 and 20).

	Class A (100%)	Class B (80%)	Class C (60%)
Cost (Credits)	1.265	1.237	1.252
Duration (Ticks)	1.555	1.779	2.057

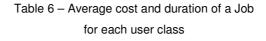


Figure 18 shows the average duration of a job execution for each class. The initial 1000 ticks are not shown because there were not enough jobs executed to calculate a stable average. Table 6 shows the average duration and cost of a job execution measured at the end of the test. Initially all the classes have access to the full system, which means that they receive the same quality of service and therefore the duration for job execution is similar. But, as the occupation increases and exceeds 70%, the duration of the jobs execution for each class becomes very different, and it takes more 30% ticks

for the users of class C than to the ones of class A. Also, as it can be seen in Table 6, although the execution times are different, the average cost is similar, this happens because the nodes from class A, in addition to having exclusive access to the more powerful producers, also have exclusive access to the cheaper resources. As a result, we can conclude that the system is able to provide different quality of services depending on the user class because the nodes from the class A were able to execute the jobs faster at the same cost.

5.5 Model scalability

Since peer-to-peer systems there is no central point of access that creates a bottleneck and limits the growth of the system, they usually have the ability to scale very well. This means that they are able to achieve the same effectiveness with 1.000.000 that they had with only 100.000 nodes. Since the model proposed is intended to be applied on top of a peer-to-peer system, it is important that it also has the ability to scale without losing its effectiveness. With this in mind, we repeated the tests made in section 5.2 (resource management), with 1.000.000 nodes. The tests from the remaining sections (credit system and reputation system) were not preformed since they depend more on the ability of the respective systems to scale, which was considered to be outside of the scope of this system, then on the model itself.

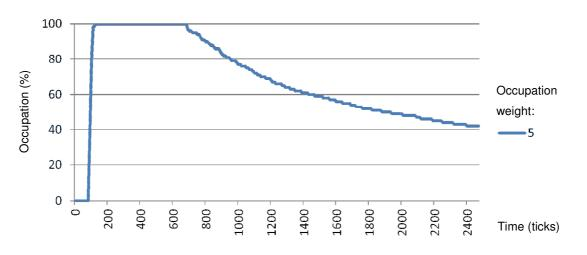


Figure 19 – System occupation with 1.000.000 nodes

The first test that we made in the resource management section was to determine whether the model was able to occupy all the available resources of the system. For that, the system was quickly flooded with 400.000 gridlets, which was 4 times its overall capacity of 100.000 nodes, and it was verified that when is given a weight of 5 to the occupation the model is able to achieve 100% occupation. In this test we reproduced the same environment but in order to flood the system with 4 times its capacity, instead of 400.000 gridlets, 4.000.000 gridlets were quickly inserted into the system. Figure 19 shows the percentage of nodes occupied in the system over time. As it can be seen, the model was able to fully occupy all the resources available in the system, achieving a 100% occupation. Moreover, considering that the results obtained in this test with 1.000.000 nodes were very similar to the ones

obtained in section 5.2.1 with 100.000 nodes, we can conclude that the number of nodes in the system had no impact on its ability to distribute the load evenly across the available resources.

In section 5.2.2, we tested whether the model was able to operate in the presence of faults and unannounced departures during the execution of a gridlet. For that we performed 9 executions with different churn rates and number of backups. We repeated those tests with 1.000.000 nodes and present the results in Figure 20. As it can be observed, with a churn rate of 5% and 25% the results are very similar to the ones obtained with 100.000 nodes, there is only a slight decrease in the percentage of successful executions with and without backup that can be considered negligible. But, as it happened before, the results with 50% of churn are more expressive, in this case the percentage of successful executions without backup dropped almost 10 points and stayed below 60%. Nevertheless, although there was also a drop in number of successful executions with one backup, as it happened in the other test, the fault tolerance mechanism was able to keep that value above the 80%. And with the use of 3 backups, the values almost did not change between the executions with 100.000 and 1.000.000 nodes. So, since the number of successful executions has decreased only slightly with the lower churn rates, and that with very demanding churn rates the use of backups still is able to achieve goods success rates, we can conclude that the fault tolerance mechanism is also able to scale very well.

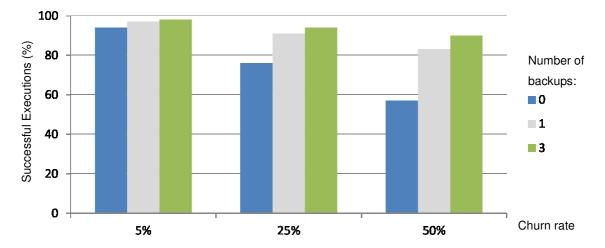


Figure 20 - Percentage of successful executions with 1.000.000 nodes

The last test made in the resource management section was to evaluate the model ability to satisfy the users' utility. In order to test it, in section 5.2.3 we created 3 different types of users: balanced, performance and money. As it is explained in that section each type of user has specific utility preferences and objectives. Figure 21 shows the result of the execution with 1.000.000 nodes. As it can be observed the results are very similar to the ones obtained before. The balanced users have a slight increase in the duration of the job, but mainly maintain the same results. For the other users, there is a slight decrease in the duration of a job execution for the performance users, and also a small decrease in the cost of an execution for the money users, with the corresponding increase in cost or duration. This can be related to the fact that since there are more nodes, there are also more

very powerful nodes and very cheap nodes. Nevertheless, the overall results are almost the same has the ones presented in section 5.2.3, therefore we can conclude that the number of nodes in the system has no impact on the model ability to satisfy the user utility.

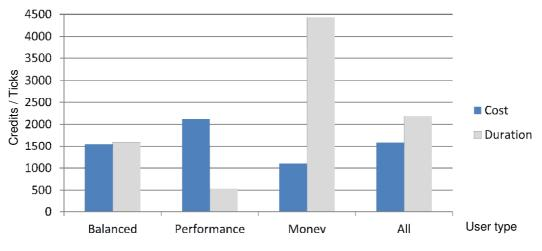


Figure 21 - Average cost and duration of a job with 1.000.000 nodes

To test the model ability to scale in this section we repeated the tests executed in section 5.2 (resource management) using 10 times more nodes than before, 1.000.000 nodes instead of 100.000 nodes used in the first tests. Seeing as in all the tests the results were very similar to the ones obtained in section 5.2, we are able to conclude that the number of nodes did not prevent the model from maintaining its functionality. On the overall, we can claim that the model is able to scale and therefore does not limit the number of nodes that the peer-to-peer cycle-sharing system can support.

6 Conclusion

Over time the home computers were able to provide a greater computation power at a cheaper price. When connected through a high speed network these computers have the potential of providing a bigger computational power than the supercomputers. Some systems, such as Grids and BOINC appeared to take advantages of this potential, but they did not allow home users to also benefit from it. In the P2P system all the component perform the same roles, acting simultaneously as client and server, which mean that the users which contribute can also use the resource of the system. However, most of the research in peer-to-peer system has been focus on file-sharing and less attention has been given to other types, such as cycle-sharing.

Some aspects of the peer-to-peer cycle-sharing systems are common to the Grids, BOINC or P2P filesharing. However, due to its specific requirements, other such as the resource management mechanism cannot be reused. With this problem in mind, in this work we proposed an economic model capable of managing the resources of a P2P cycle-sharing system.

In our system the users make their idle resources available to the other users, so that they can execute gridlets (small and independent work units) in them. The model that we proposed is able to select from the pool of all the resources available the most suitable to execute the gridlet. This selection is made automatically without the need of a central third party or a node with the information about the entire system. Moreover, the choice of the node that is going to execute the gridlet is able to take into consideration the specification (requirements and preferences) defined by the user that submitted the gridlet. The mechanism that represents and evaluates the user specification is capable of dealing with multiple distinct requirements, such as CPU speed or Memory size. Also, it is able to deal with binary requirements, which either are fulfilled or not, and with requirements that can be partially fulfilled.

Since this is an economic model the resources are traded for credits, the currency of a virtual money system, in commercial transactions. This means that when a user has a gridlet executed on the resources of the system, which belong to another user, the user that submitted the gridlet pays the owner of the resources for its usage. Since it is hard to determine how much resources will be used during an execution beforehand, the value paid is calculated by multiplying a fee for the amount of resources consumed. The use of an economic model regulates the contribution and consumption made by each used, since the user has to contribute to the system to earn the credits that he needs to pay for the consumption of resources of the system. Also, in this work we propose a variable price policy where the fee asked is defined dynamically according to the demand / supply ratio. This policy provides incentives to the contribution in times of lesser supply and the consumption in times of lesser demand by increasing and decreasing the value of the fee asked.

However, the use of an economic model also carries the risk that one participant in the transaction tries to take advantage of the other. In order to mitigate that risk the model presented uses a

reputation system that helps identifying and isolate the misbehaving nodes from the system. It is also provided a mechanism that is able to automatically detect and identify the nodes that commit overpricing or fraud, thus preventing them from harming the system.

Since the population of peer-to-peer system is normally transient and heterogeneous, in this work we also present mechanisms that allow the system to tolerate unannounced departures and provide different quality of service to different types users.

The model ability to manage resources of a peer-to-peer cycle system sharing was successfully tested in simulation, achieving good results in capability to distribute gridlets across all the available resources, operate in the presence of faults and respect the users preferences. It was evaluated the viability of the economic model and its effectiveness to provide incentives to contribution in times lesser supply. Also, it was tested if the reputation system was able to mitigate the risk by identifying the misbehaving nodes.

References

- D. Abramson, R. Buyya, and J. Giddy. A computational economy for grid computing and its implementation in the Nimrod-G resource broker. *Future Generation Computer Systems*, 18(8):1061–1074. 2002.
- 2. K.G. Anagnostakis and M.B. Greenwald. Exchange-based incentive mechanisms for peer-to-peer file sharing. *Proceedings of the 24th International Conference on Distributed Computing (ICDCS04)*. 2004.
- 3. D.P. Anderson, J. Cobb, E. Korpela, M. Lebofsky, and D. Werthimer. SETI@ home: an experiment in public-resource computing. *Communications of the ACM, 45(11):61.* 2002.
- 4. N. Andrade, M. Mowbray, A. Lima, G. Wagner, and M. Ripeanu. Influences on cooperation in bittorrent communities. *Proceedings of the 2005 ACM SIGCOMM workshop on Economics of peerto-peer systems, page 115. ACM.* 2005.
- 5. S. Androutsellis-Theotokis and D. Spinellis. A survey of peer-to-peer content distribution technologies. ACM Computing Surveys (CSUR), 36(4):371. 2004.
- 6. A. Andrzejak and Z. Xu. Scalable, efficient range queries for grid information services. *Proceedings of the Second IEEE International Conference on Peer-to-Peer Computing (P2P2002).* 2002.
- 7. C. Buragohain, D. Agrawal, and S. Suri. A game theoretic framework for incentives in P2P systems. *Proceedings of the 3rd International Conference on Peer-to-Peer Computing, page 48. IEEE Computer Society.* 2003.
- R. Buyya, H. Stockinger, J. Giddy, and D. Abramson. Economic models for management of resources in grid computing. *Technical Track on Commercial Applications for High-Performance Computing, SPIE International Symposium on The Convergence of Information Technologies and Communications (ITCom 2001)*. 2001.
- 9. **R. Buyya and S. Vazhkudai.** Compute power market: Towards a marketoriented grid. In The First IEEE/ACM International Symposium on Cluster Computing and the Grid (CCGrid 2001). *2001.*
- L.G.L.M. Carlo, E.T.O. Felipe, and M.G. França. The Use of Reciprocal Trade as a Model of Sharing Resources in P2P Networks. *Proceedings of the 2009 Fifth International Conference on Networking and Services-Volume 00, pages 91–96. IEEE.* 2009.
- 11. A. Cheng and E. Friedman. Sybilproof reputation mechanisms. *Proceedings of the 2005 ACM SIGCOMM workshop on Economics of peer-to-peer systems, page 132. ACM.* 2005.
- 12. Y. Chou, C. Lee, and J. Chung. Understanding m-commerce payment systems through the analytic hierarchy process. *Journal of Business Research*, *57(12):1423–1430*. 2004.
- 13. B. Chun, Y. Fu, and A. Vahdat. Bootstrapping a distributed computational economy with peer-to-peer bartering. *Proceedings of the 1st Workshop on Economics of Peer-to-Peer Systems.* 2003.
- B.N. Chun, P. Buonadonna, A. AuYoung, C. Ng, D.C. Parkes, J. Shneidman, A.C. Snoeren, and A. Vahdat. Mirage: A microeconomic resource allocation system for sensornet testbeds. Proceedings of the 2nd IEEE workshop on Embedded Networked Sensors, pages 19–28. 2005.
- 15. **C. Dellarocas.** Analyzing the economic efficiency of eBay-like online reputation reporting mechanisms. *Proceedings of the 3rd ACM Conference on Electronic Commerce, pages 171–179. ACM New York, NY, USA.* 2001.
- 16. **S. Esteves, L. Veiga, P. Ferreira.** GridP2P: Resource Usage in Grids and Peer-to-Peer. *Seventh High-Performance Grid Computing Workshop.* 2010.
- 17. M. Gupta, P. Judge, and M. Ammar. A reputation system for peer-to-peer networks. *Proceedings* of the 13th international workshop on Network and operating systems support for digital audio and video, pages 144–152. ACM New York, NY, USA. 2003.
- 18. **R. Gupta and A.K. Somani.** Compup2p: An architecture for sharing of computing resources in peer-to-peer networks with selfish nodes. *Second workshop on the Economics of Peer-to-Peer systems.* 2004.
- 19. **A. lamnitchi, I.T. Foster.** A Peer-to-Peer approach to resource location in Grid environments. *Proceedings of the 11th Symposium on High Performance Distributed Computing.* 2003.
- 20. D. Irwin, J. Chase, L. Grit, and A. Yumerefendi. Self-recharging virtual currency. *Proceedings of the 2005 ACM SIGCOMM workshop on Economics of peer-to-peer systems, page 98. ACM.* 2005.

- 21. **R. Jurca and B. Faltings.** Reputation-based pricing of P2P services. *Proceedings of the 2005* ACM SIGCOMM workshop on Economics of peer-to-peer systems, pages 144–149. ACM New York, NY, USA. 2005.
- 22. S.D. Kamvar, M.T. Schlosser, and H. Garcia-Molina. The eigentrust algorithm for reputation management in p2p networks. *Proceedings of the 12th international conference on World Wide Web, pages 640–651. ACM New York, NY, USA.* 2003.
- 23. N. Liebau, V. Darlagiannis, A. Mauthe, and R. Steinmetz. Token-based accounting for p2psystems. *Proceeding of Kommunikation in Verteilten Systemen KiVS, pages 16–28. Springer.* 2005.
- 24. Q. Lv, P. Cao, E. Cohen, K. Li, and S. Shenker. Search and replication in unstructured peer-topeer networks. *Proceedings of the 16th international conference on Supercomputing, pages 84–95. ACM New York, NY, USA.* 2002.
- 25. **R.J. Mann.** Regulating Internet Payment Intermediaries. *Proceedings of the 5th international conference on Electronic commerce, pages 376–386. ACM New York, NY, USA.* 2003.
- 26. **S. Marti and H. Garcia-Molina.** Limited reputation sharing in P2P systems. *Proceedings of the 5th ACM conference on Electronic commerce, pages 91–101. ACM New York, NY, USA.* 2004.
- 27. J. Morais, J. Silva, P. Ferreira and L. Veiga. Transparent Adaptation of e-Science Applications for Parallel and Cycle-Sharing Infrastructures. *11th International IFIP Conference on Distributed Applications and Interoperable Systems (DAIS).* 2011.
- C. Ng, P. Buonadonna, B.N. Chun, A.C. Snoeren, and A. Vahdat. Addressing strategic behavior in a deployed microeconomic resource allocator. *Proceedings of the 2005 ACM SIGCOMM* workshop on Economics of peer-to-peer systems, page 104. ACM. 2005.
- 29. S. Ratnasamy, P. Francis, M. Handley, R. Karp, and S. Schenker. A scalable contentaddressable network. *Proceedings of the 2001 conference on Applications, technologies, architectures, and protocols for computer communications, page 172. ACM.* 2001.
- D. Rolli, M. Conrad, D. Neumann, and C. Sorge. An asynchronous and secure ascending peerto-peer auction. Proceedings of the 2005 ACM SIGCOMM workshop on Economics of peer-to-peer systems, page 110. ACM. 2005.
- A. Rowstron and P. Druschel. Pastry: Scalable, distributed object location and routing for largescale peer-to-peer systems. *IFIP/ACM International Conference on Distributed Systems Platforms* (*Middleware*), volume 11, pages 329–350. 2001.
- 32. C. Schmidt and M. Parashar. Flexible information discovery in decentralized distributed systems. Proceedings of the 12th IEEE International Symposium on High Performance Distributed Computing, page 226. 2003.
- 33. **M.R. Shirts, C.D. Snow, E.J. Sorin, and B. Zagrovic.** Atomistic protein folding simulations on the submillisecond time scale using worldwide distributed computing. *Biopolymers, 68:91–109.* 2003.
- 34. J. Silva, P. Ferreira, and L. Veiga. Service and Resource Discovery in Cycle Sharing Environments with an Utility Algebra. 24th IEEE International Parallel & Distributed Processing Symposium. 2010.
- 35. **D. Spence and T. Harris.** Xenosearch: Distributed resource discovery in the xenoserver open platform. *Proceedings of HPDC, pages 216–225. IEEE Computer Society.* 2003.
- 36. I. Stoica, R. Morris, D. Karger, M.F. Kaashoek, and H. Balakrishnan. Chord: A scalable peerto-peer lookup service for internet applications. *Proceedings of the 2001 conference on Applications, technologies, architectures, and protocols for computer communications, page 160. ACM.* 2001.
- P. Trunfio, D. Talia, H. Papadakis, P. Fragopoulou, M. Mordacchini, M.Pennanen, K. Popov, V. Vlassov, S. Haridi. Peer-to-Peer resource discovery in Grids: Models and systems. *Future Generation Computer Systems, Volume 23, Issue 7.* 2007.
- 38. **D.A. Turner and K.W. Ross.** A lightweight currency paradigm for the P2P resource market. *Proceedings of the 7th International Conference on Electronic Commerce Research.* 2004.
- 39. L. Veiga, R. Rodrigues, and P. Ferreira. GiGi: An Ocean of Gridlets on a "Grid-for-the-Masses". *Proceedings of the Seventh IEEE International Symposium on Cluster Computing and the Grid, pages 783–788. IEEE Computer Society.* 2007.
- 40. V. Vishnumurthy, S. Chandrakumar, and E.G. Sirer. Karma: A secure economic framework for peer-to-peer resource sharing. *Workshop on Economics of Peer-to-Peer Systems.* 2003.
- 41. **R. Wang.** Bargaining versus posted-price selling. *European Economic Review, 39(9):1747–1764.* 1995.

- 42. L. Xiong and L. Liu. Building trust in decentralized peer-to-peer electronic communities. *Fifth International Conference on Electronic Commerce Research (ICECR-5).* 2002.
- 43. **B. Yu and M.P. Singh.** Incentive mechanisms for peer-to-peer systems. *Agents and peer-to-peer computing: first international workshop, AP2PC 2002, Bologna, Italy.* 2002.